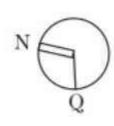
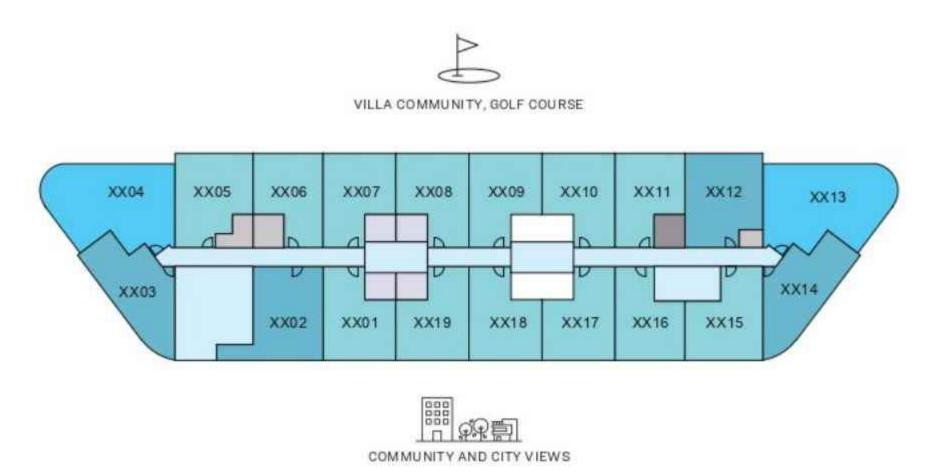
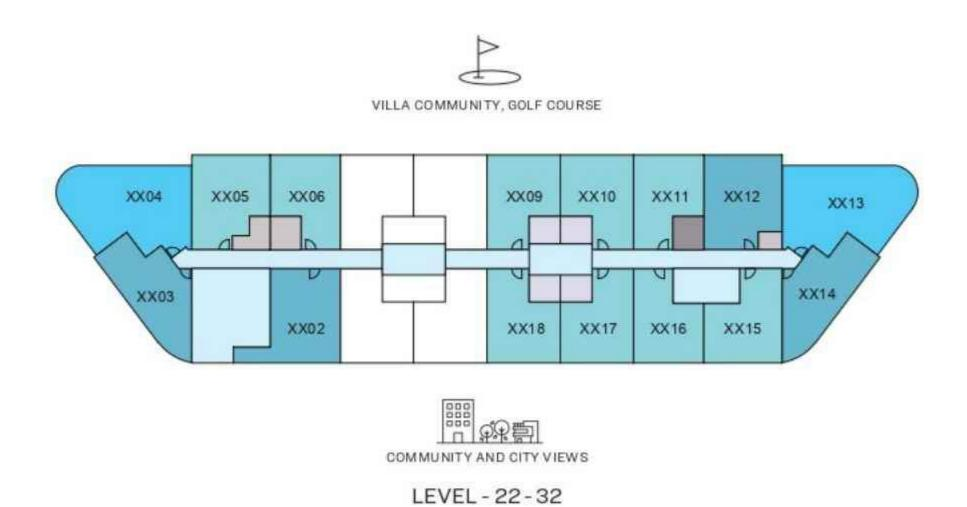


SOBHA ORBIS





LEVEL - 03 - 21



VILLA COMMUNITY, GOLF COURSE

XX05 XX06 XX09 XX10 XX11 XX12

TERRACE

XX02 XX18 XX17 XX16 XX15

COMMUNITY AND CITY VIEWS

LEVEL - 33, 34



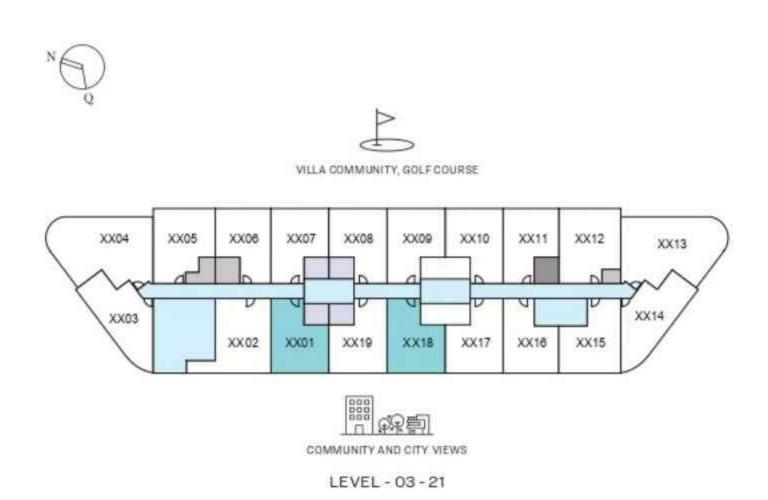
TYPE A (with balcony)

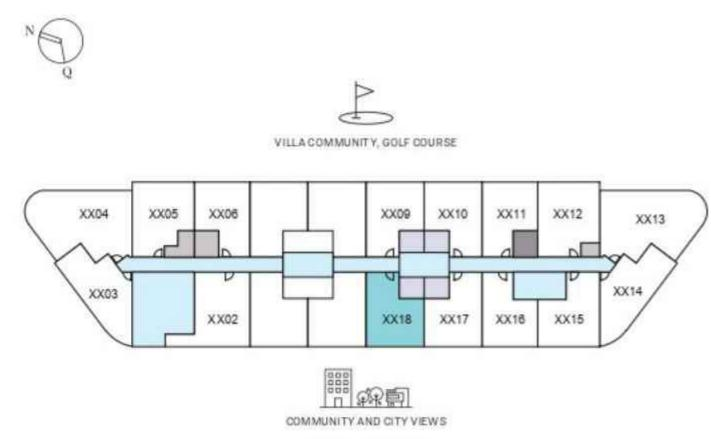
TOTAL SALEABLE AREA

SUITE RANGE = 490.94 SQ.FT. - 493.09 SQ.FT. BALCONY = 54.14 SQ.FT.

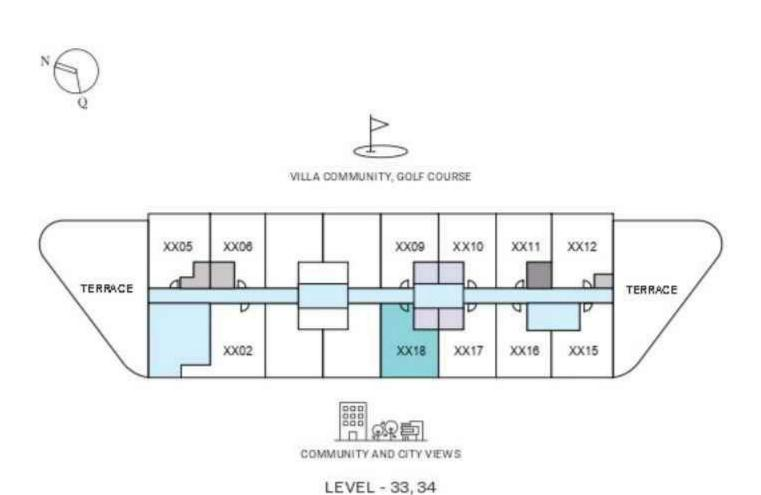
TOTAL RANGE = 545.08 SQ.FT. - 547.23 SQ.FT.







LEVEL - 22 - 32



List of unit numbers with this unit plan:

VIEWS

Amenities

A318, A418, A518, A618, A718, A818, A918, A1018, A1118, A1218, A1318, A1418, A1518, A1618, A1718, A1818, A1918, A2018

Community, City View

A501, A601, A701, A801, A901, A1001, A1101, A1201, A1301, A1401, A1501, A1601, A1701, A1801, A2118, A2218, A2318, A2418, A2518, A2618, A2718, A2818, A2918, A3018, A3118, A3218, A3318, A3418

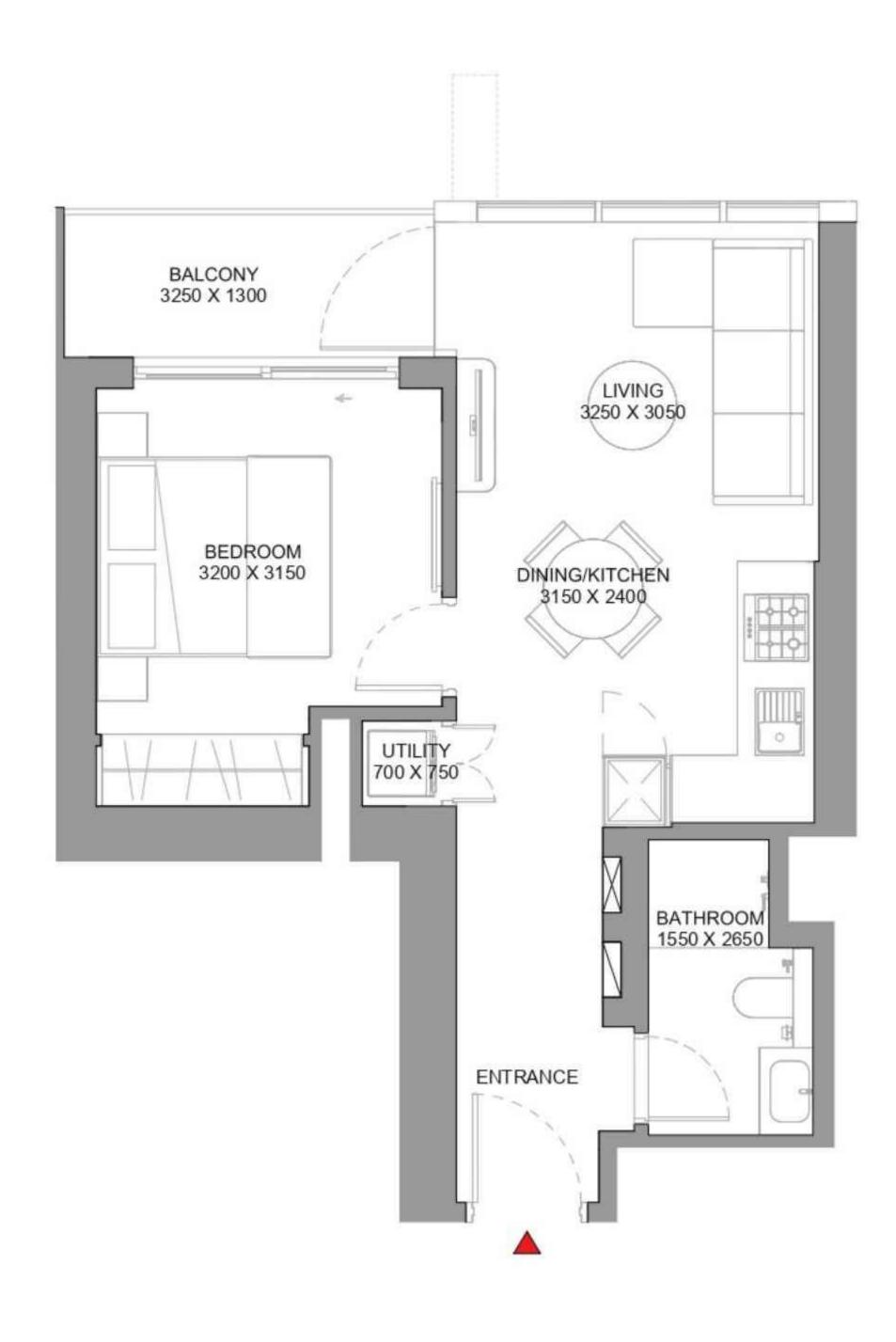
Street View

A301, A401

TYPE A (with balcony)

TOTAL SALEABLE AREA

SUITE RANGE = 490.94 SQ.FT. - 493.09 SQ.FT. BALCONY = 54.14 SQ.FT. TOTAL RANGE = 545.08 SQ.FT. - 547.23 SQ.FT.



List of unit numbers with this unit plan:

VIEWS

Amenities

A318, A418, A518, A618, A718, A818, A918, A1018, A1118, A1218, A1318, A1418, A1518, A1618, A1718, A1818, A1918, A2018

Community, City View

A501, A601, A701, A801, A901, A1001, A1101, A1201, A1301, A1401, A1501, A1601, A1701, A1801, A2118, A2218, A2318, A2418, A2518, A2618, A2718, A2818, A2918, A3018, A3118, A3218, A3318, A3418

Street View

A301, A401

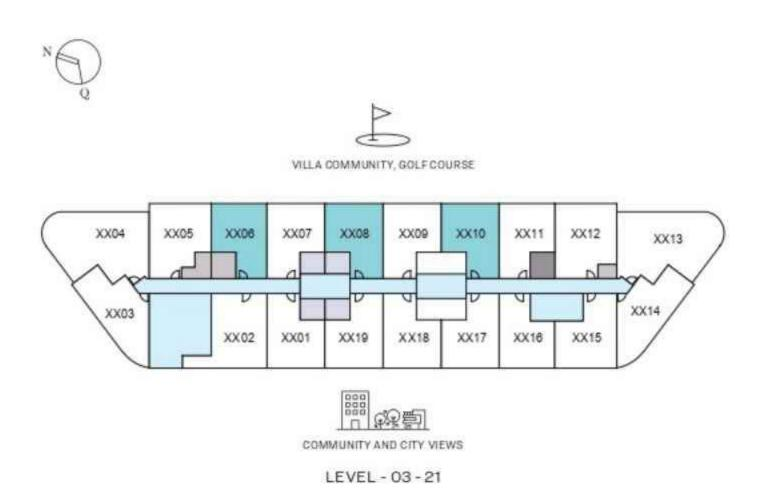


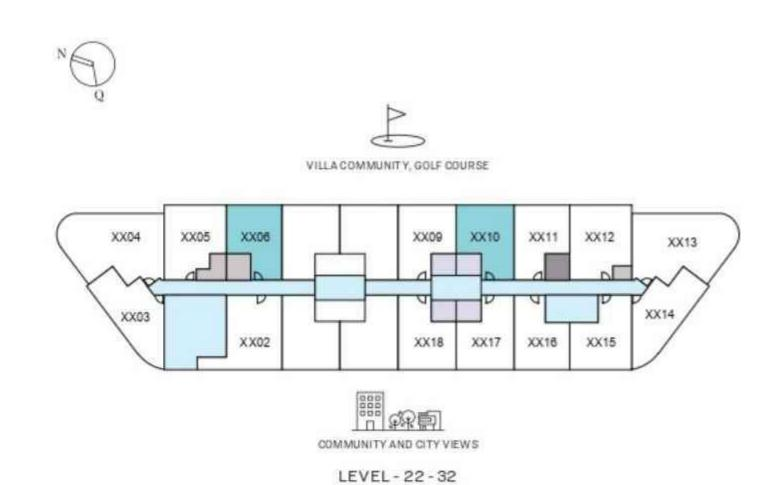
TYPE A (with balcony) VARIANT 1

TOTAL SALEABLE AREA

SUITE RANGE = 486.96 SQ.FT. - 490.40 SQ.FT. BALCONY = 56.51 SQ.FT. TOTAL RANGE = 543.47 SQ.FT. - 546.91 SQ.FT.

UNIT





VILLA COMMUNITY, GOLF COURSE

XX05 XX06 XX09 XX10 XX11 XX12

TERRACE

XX02 XX18 XX17 XX16 XX15

COMMUNITY AND CITY VIEWS

LEVEL - 33, 34

List of unit numbers with this unit plan:

VIEWS

Street View

A306, A308, A310, A406, A408, A410

Villa Community, Golf Course

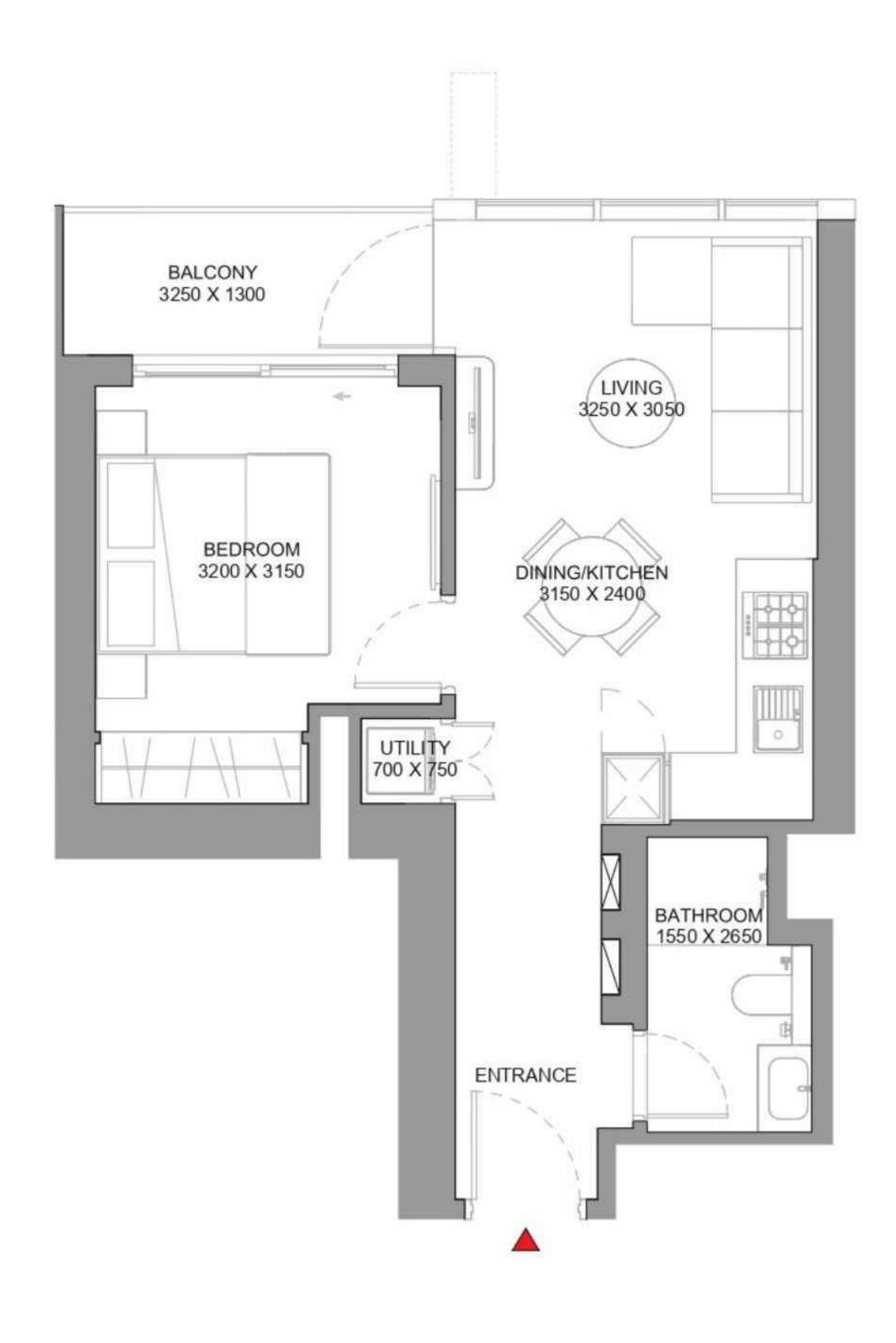
A506, A508, A510, A606, A608, A610, A706, A708, A710, A806, A808, A810, A906, A908, A910, A1006, A1008, A1010, A1106, A1108, A1110, A1206, A1208, A1210, A1306, A1308, A1310, A1406, A1408, A1410, A1506, A1508, A1510, A1606, A1608, A1610, A1706, A1708, A1710, A1806, A1808, A1810, A1906, A1910, A2006, A2010, A2106, A2110, A2206, A2210, A2306, A2310, A2406, A2410, A2506, A2510, A2606, A2610, A2706, A2710, A2806, A2810, A2906, A2910, A3006, A3010, A3106, A3110, A3206, A3210, A3306, A3310, A3406, A3410

Disclaimer: 1. All dimensions are in metric, measured to wall finishes. 2. All materials, dimensions & drawings are approximate. 3. Information is subject to change without notice, at developer's absolute discretion. 4. Actual area may vary from the stated area. 5. Drawing are not to scale. 6. All images used are for illustrative purpose only and do not represent the actual size, features, specifications, fittings and furnishings. 7. The developer reserves the right to make revisions/ alterations, at its absolute discretion, without any liability whatsoverer.

TYPE A (with balcony) VARIANT 1

TOTAL SALEABLE AREA

SUITE RANGE = 486.96 SQ.FT. - 490.40 SQ.FT. BALCONY = 56.51 SQ.FT. TOTAL RANGE = 543.47 SQ.FT. - 546.91 SQ.FT.



List of unit numbers with this unit plan:

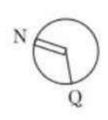
VIEWS

Street View

A306, A308, A310, A406, A408, A410

Villa Community, Golf Course

A506, A508, A510, A606, A608, A610, A706, A708, A710, A806, A808, A810, A906, A908, A910, A1006, A1008, A1010, A1106, A1108, A1110, A1206, A1208, A1210, A1306, A1308, A1310, A1406, A1408, A1410, A1506, A1508, A1510, A1606, A1608, A1610, A1706, A1708, A1710, A1806, A1808, A1810, A1906, A1910, A2006, A2010, A2106, A2110, A2206, A2210, A2306, A2310, A2406, A2410, A2506, A2510, A2606, A2610, A2706, A2710, A2806, A2810, A2906, A2910, A3006, A3010, A3106, A3110, A3206, A3210, A3306, A3310, A3406, A3410

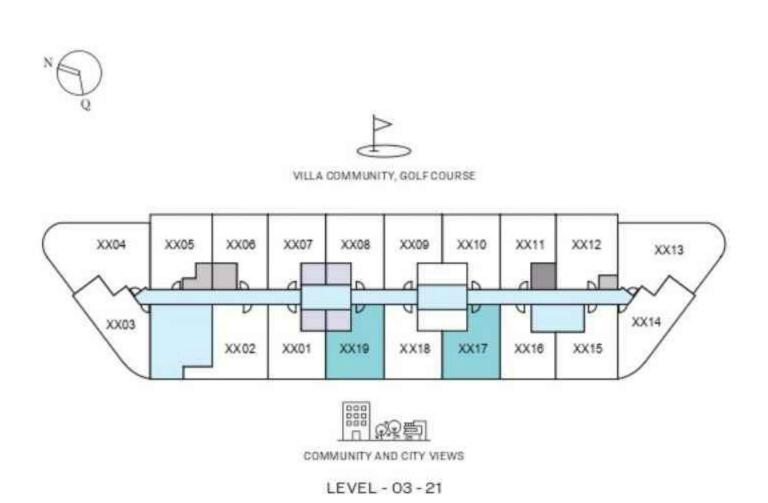


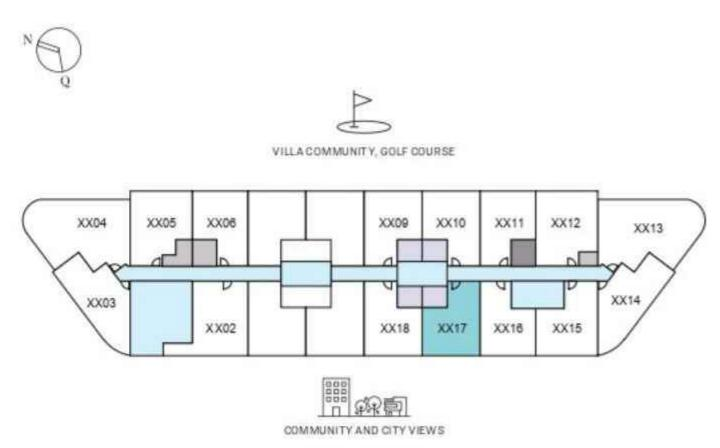
TYPE B (with balcony)

TOTAL SALEABLE AREA

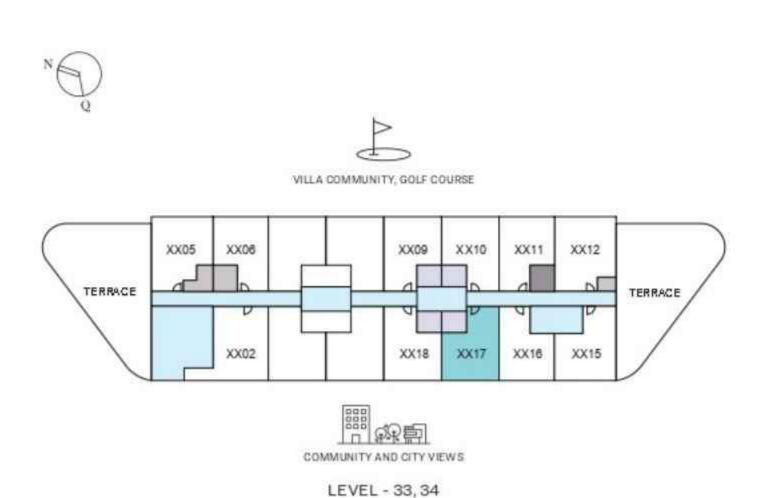
SUITE = 491.16 SQ.FT. BALCONY = 54.14 SQ.FT. TOTAL = 545.30 SQ.FT.







LEVEL - 22 - 32



List of unit numbers with this unit plan:

VIEWS

Amenities

A317, A319, A417, A419, A517, A519, A617, A619, A717, A719, A817, A819, A917, A919, A1017, A1019, A1117, A1119, A1217, A1219, A1317, A1319, A1417, A1419, A1517, A1519, A1617, A1619, A1717, A1719, A1817, A1819, A1917, A2017

Community, City View

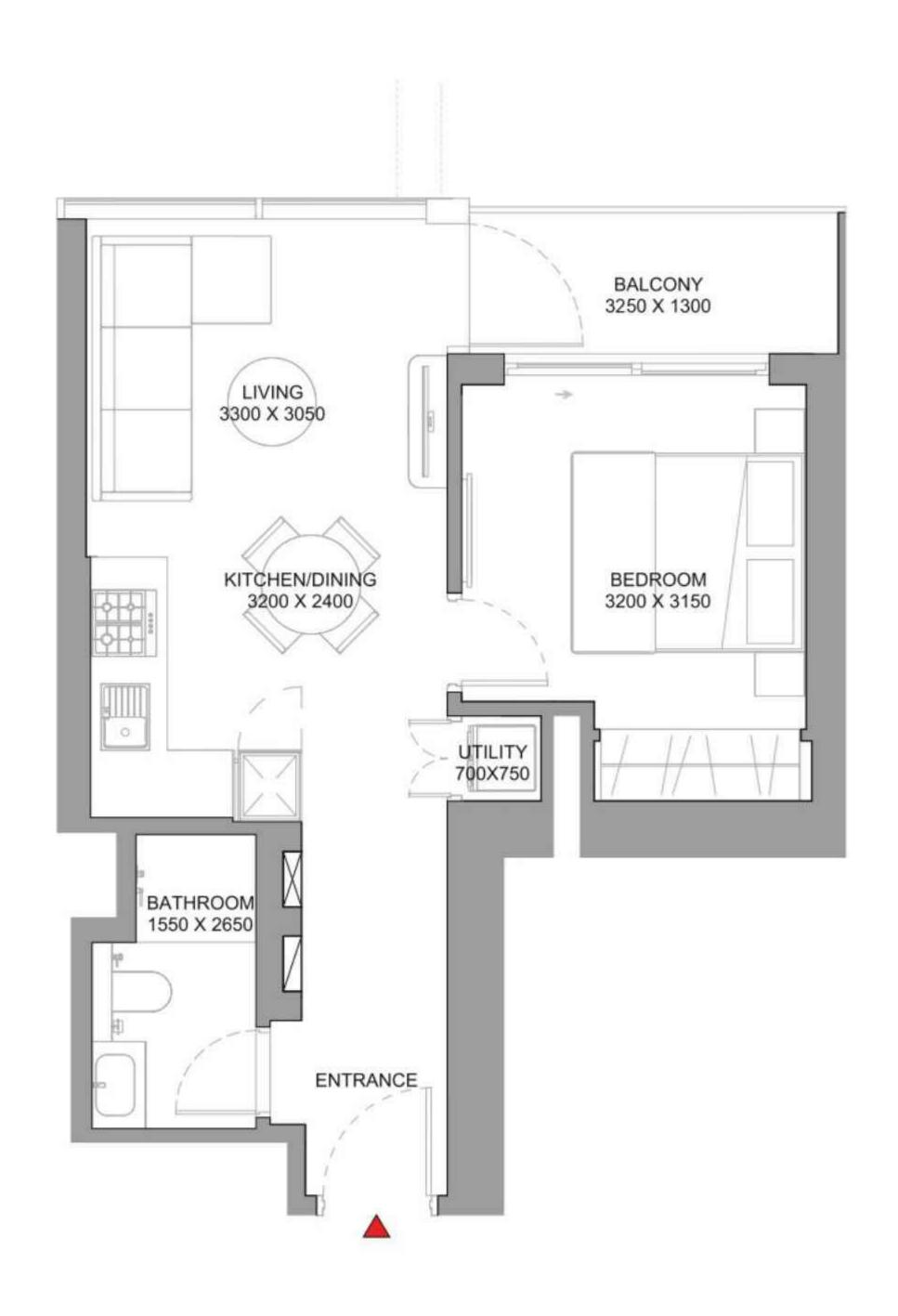
A2117, A2217, A2317, A2417, A2517, A2617, A2717, A2817, A2917, A3017, A3117, A3217, A3317, A3417

TYPE B (with balcony)

TOTAL SALEABLE AREA

SUITE = 491.16 SQ.FT. BALCONY = 54.14 SQ.FT. TOTAL = 545.30 SQ.FT.





List of unit numbers with this unit plan:


VIEWS

Amenities

A317, A319, A417, A419, A517, A519, A617, A619, A717, A719, A817, A819, A917, A919, A1017, A1019, A1117, A1119, A1217, A1219, A1317, A1319, A1417, A1419, A1517, A1519, A1617, A1619, A1717, A1719, A1817, A1819, A1917, A2017

Community, City View

A2117, A2217, A2317, A2417, A2517, A2617, A2717, A2817, A2917, A3017, A3117, A3217, A3317, A3417

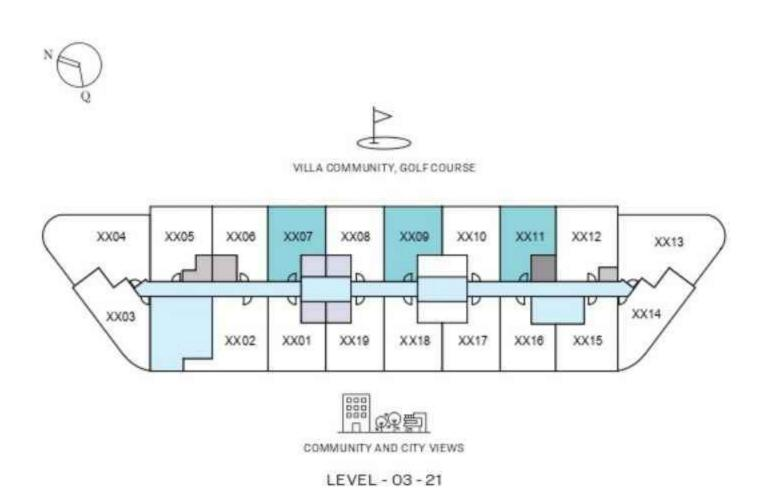


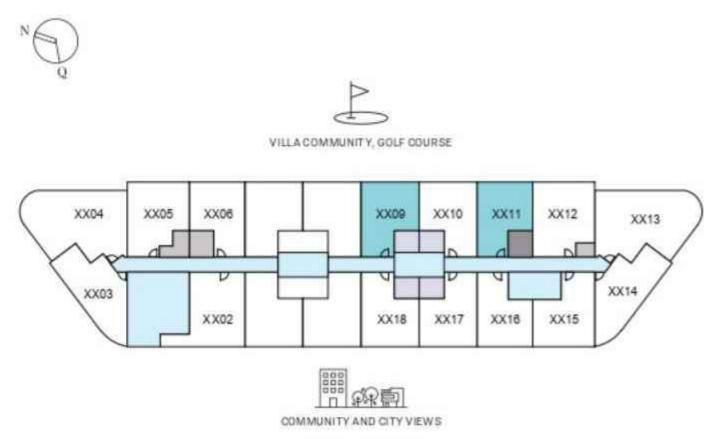
TYPE B (with balcony) VARIANT 1

TOTAL SALEABLE AREA

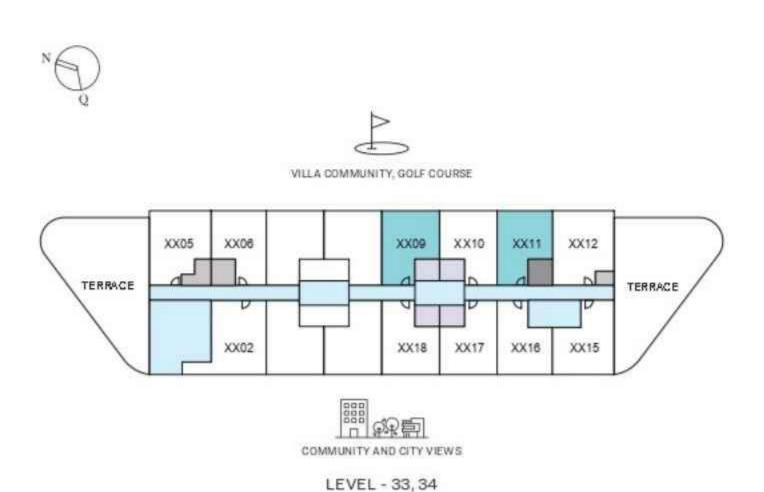
SUITE RANGE =490.40 SQ.FT. - 490.62 SQ.FT. BALCONY = 56.51 SQ.FT. TOTAL RANGE = 546.91 SQ.FT. - 547.13 SQ.FT.

UNIT





LEVEL - 22 - 32



List of unit numbers with this unit plan:

VIEWS

Street View

A307, A309, A311, A407, A409, A411

Villa Community, Golf Course

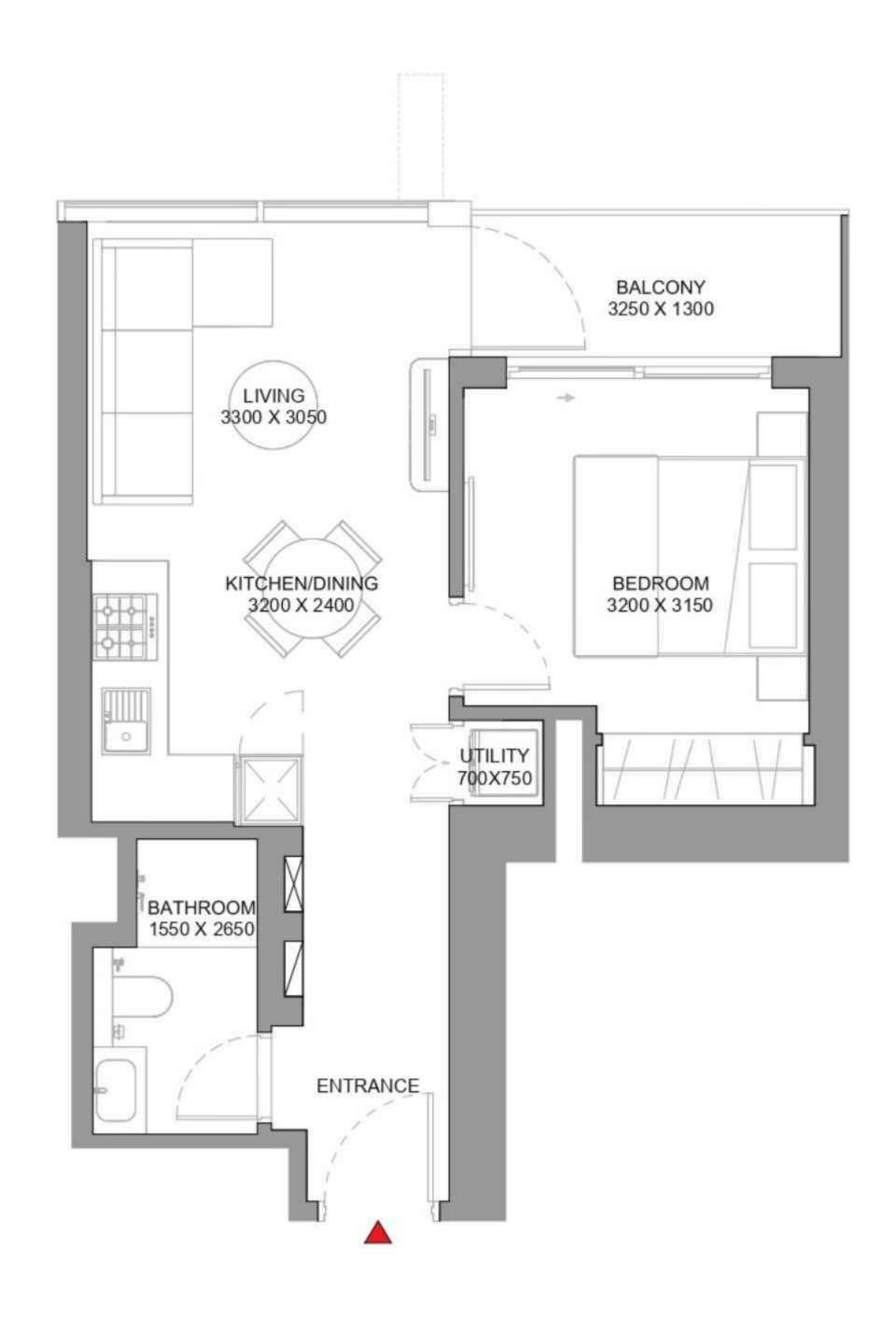
A507, A509, A511, A607, A609, A611, A707, A709, A711, A807, A809, A811, A907, A909, A911, A1007, A1009, A1011, A1107, A1109, A1111, A1207, A1209, A1211, A1307, A1309, A1311, A1407, A1409, A1411, A1507, A1509, A1511, A1607, A1609, A1611, A1707, A1709, A1711, A1807, A1809, A1811, A1909, A1911, A2009, A2011, A2109, A2111, A2209, A2211, A2309, A2311, A2409, A2411, A2509, A2511, A2609, A2611, A2709, A2711, A2809, A2811, A2909, A2911, A3009, A3011, A3109, A3111, A3209, A3211, A3309, A3311, A3409, A3411

Disclaimer: 1. All dimensions are in metric, measured to wall finishes. 2. All materials, dimensions & drawings are approximate. 3. Information is subject to change without notice, at developer's absolute discretion. 4. Actual area may vary from the stated area. 5. Drawing are not to scale. 6. All images used are for illustrative purpose only and do not represent the actual size, features, specifications, fittings and furnishings. 7. The developer reserves the right to make revisions/ alterations, at its absolute discretion, without any liability whatsoverer.

TYPE B (with balcony) VARIANT 1

TOTAL SALEABLE AREA

SUITE RANGE =490.40 SQ.FT. - 490.62 SQ.FT. BALCONY = 56.51 SQ.FT. TOTAL RANGE = 546.91 SQ.FT. - 547.13 SQ.FT.



List of unit numbers with this unit plan:

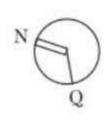
VIEWS

Street View

A307, A309, A311, A407, A409, A411

Villa Community, Golf Course

A507, A509, A511, A607, A609, A611, A707, A709, A711, A807, A809, A811, A907, A909, A911, A1007, A1009, A1011, A1107, A1109, A1111, A1207, A1209, A1211, A1307, A1309, A1311, A1407, A1409, A1411, A1507, A1509, A1511, A1607, A1609, A1611, A1707, A1709, A1711, A1807, A1809, A1811, A1909, A1911, A2009, A2011, A2109, A2111, A2209, A2211, A2309, A2311, A2409, A2411, A2509, A2511, A2609, A2611, A2709, A2711, A2809, A2811, A2909, A2911, A3009, A3011, A3109, A3111, A3209, A3211, A3309, A3311, A3409, A3411

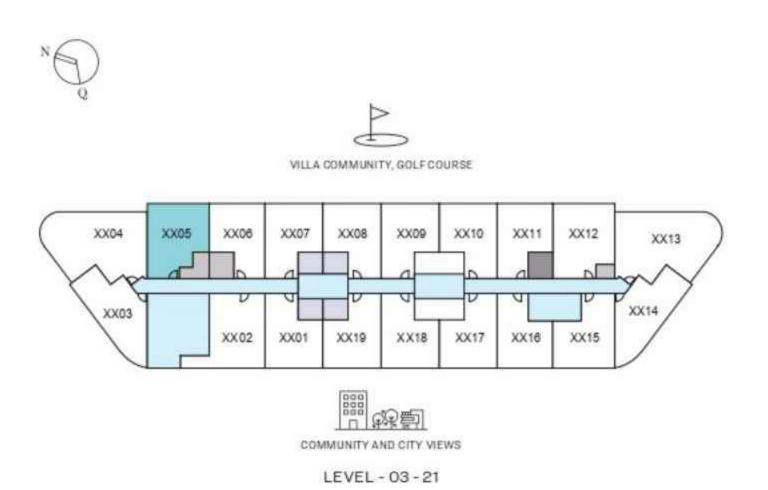


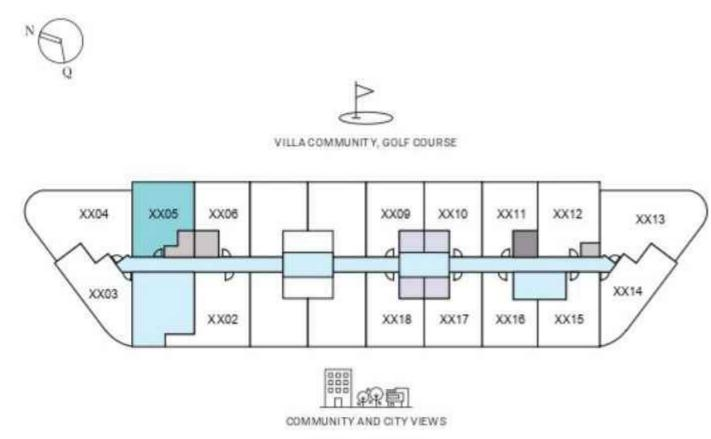
TYPE C (with store room + balcony)

TOTAL SALEABLE AREA

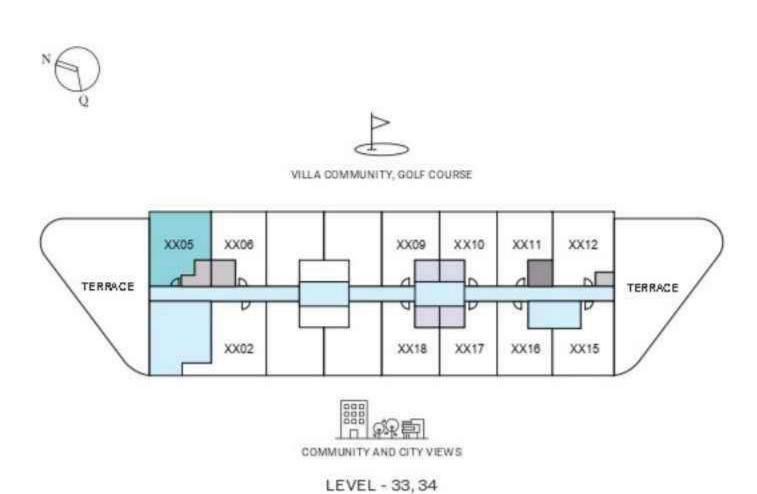
SUITE = 524.31 SQ.FT. BALCONY = 56.51 SQ.FT. TOTAL = 580.82 SQ.FT.

UNIT





LEVEL - 22 - 32



List of unit numbers with this unit plan:

VIEWS

Street View A305, A405

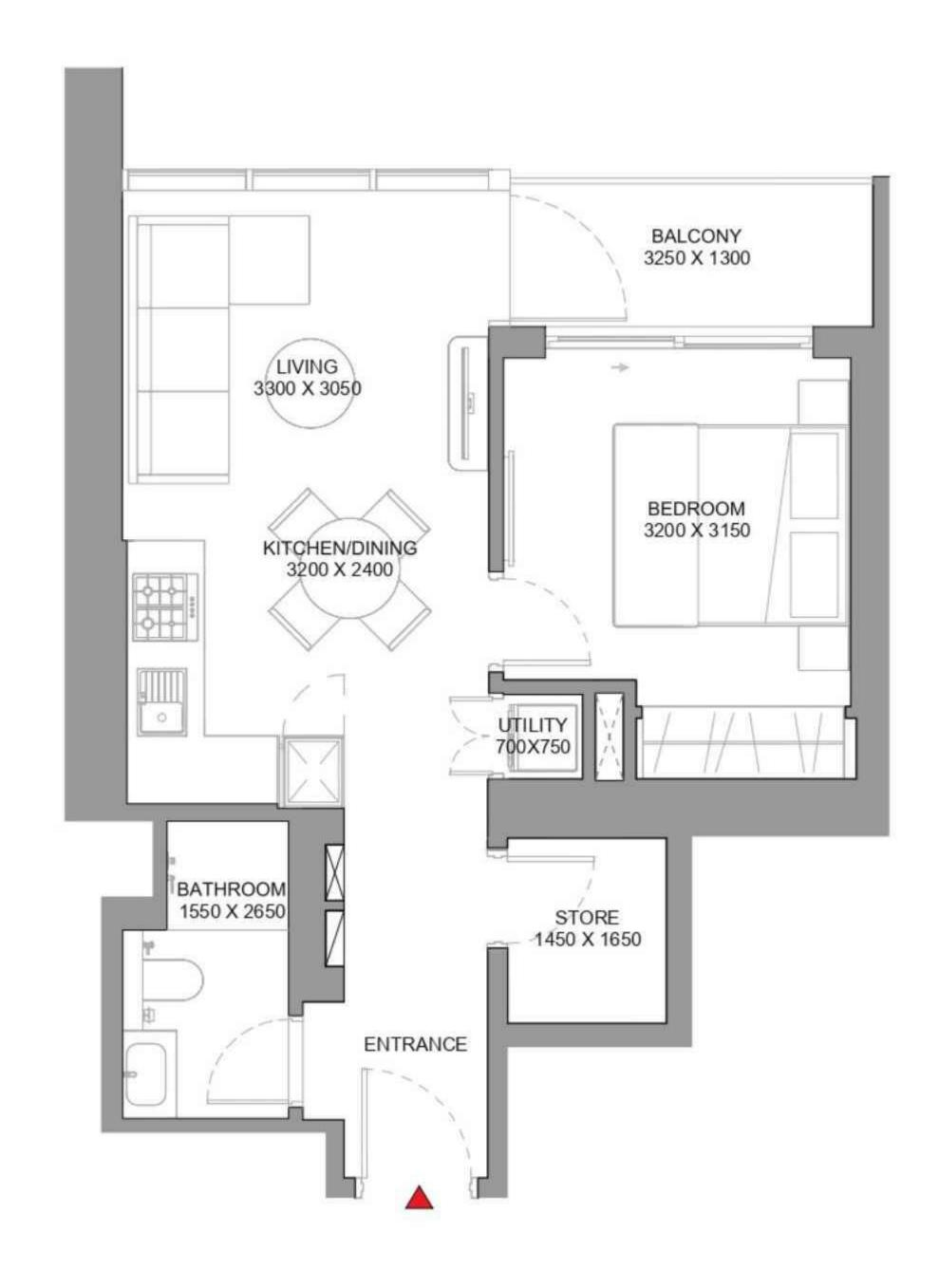
Villa Community, Golf Course

A505, A605, A705, A805, A1305, A1405, A1505, A1605, A1705, A1805, A2105, A2205, A2505, A2605, A2705, A2805, A3105, A3205, A3305, A3405

TYPE C (with store room + balcony)

TOTAL SALEABLE AREA

SUITE = 524.31 SQ.FT. BALCONY = 56.51 SQ.FT. TOTAL = 580.82 SQ.FT.



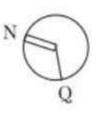
List of unit numbers with this unit plan:

VIEWS

Street View A305, A405

Villa Community, Golf Course

A505, A605, A705, A805, A1305, A1405, A1505, A1605, A1705, A1805, A2105, A2205, A2505, A2605, A2705, A2805, A3105, A3205, A3305, A3405

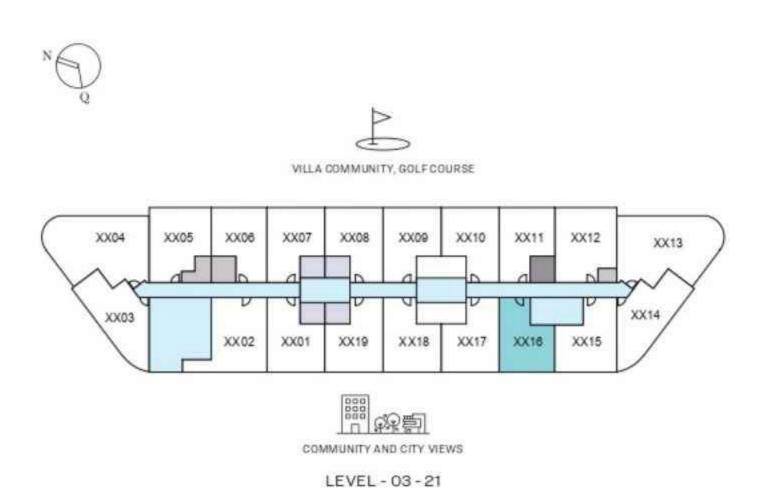


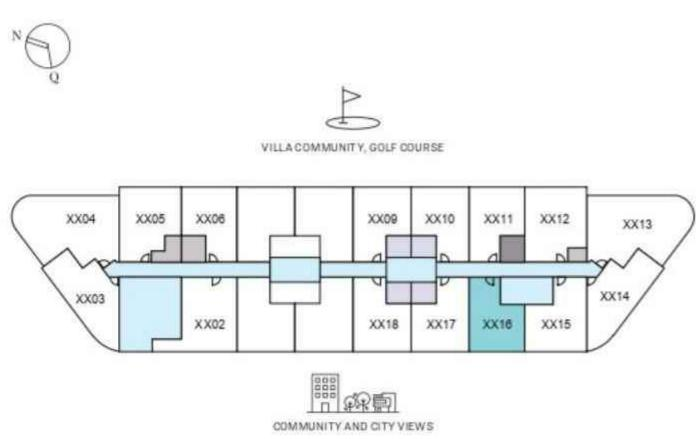
TYPE D (with balcony)

TOTAL SALEABLE AREA

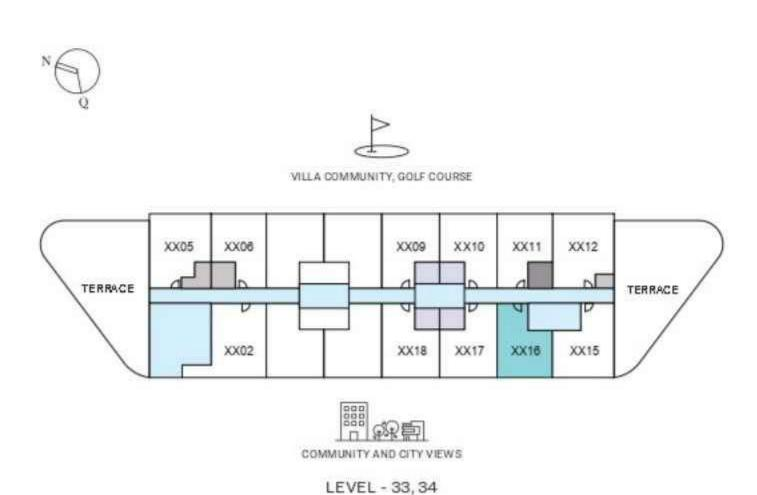
SUITE = 484.27 SQ.FT. BALCONY = 54.14 SQ.FT. TOTAL = 538.41 SQ.FT.

UNIT





LEVEL - 22 - 32



List of unit numbers with this unit plan:

VIEWS

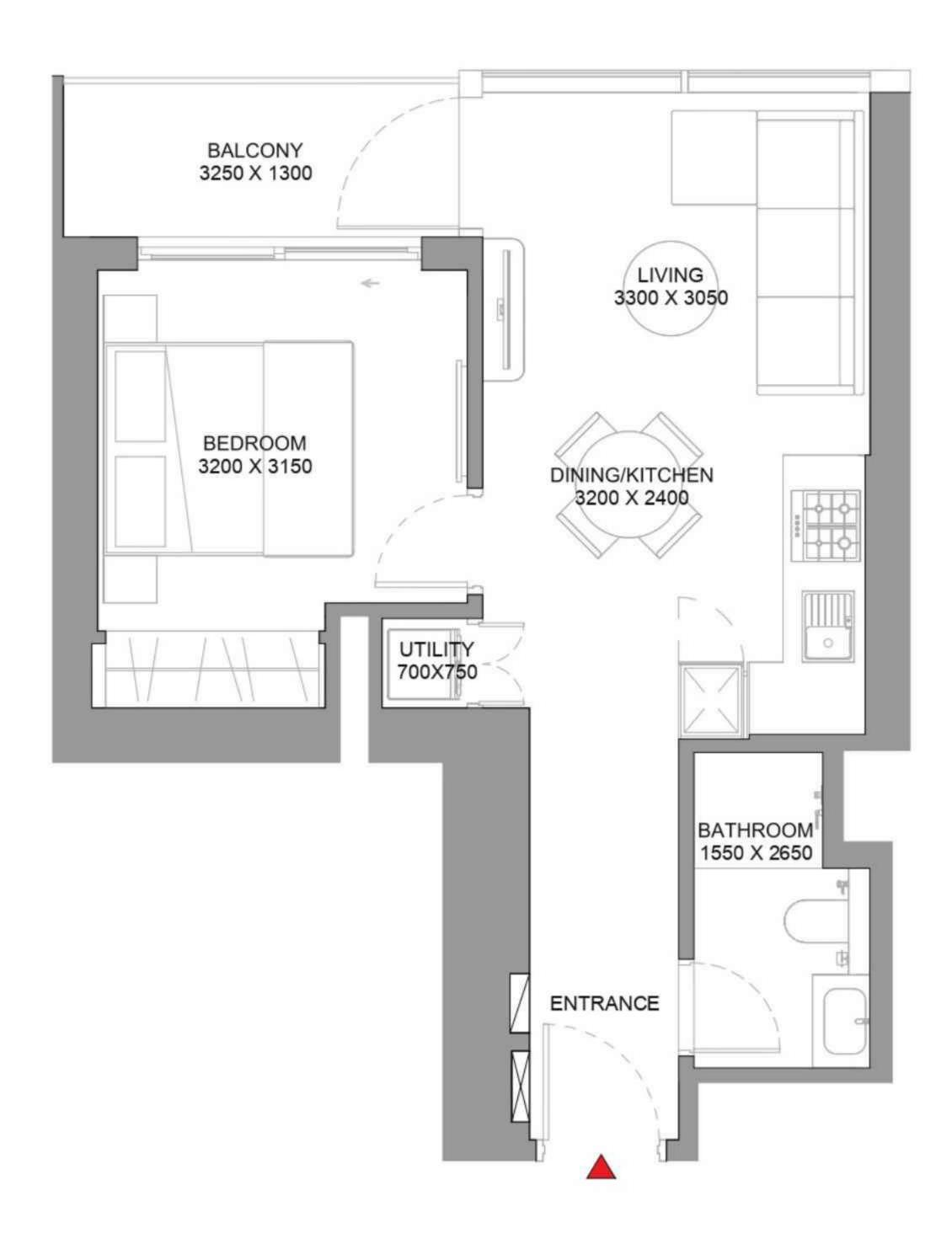
Amenities

A316, A416, A516, A616, A716, A816, A916, A1016, A1116, A1216, A1316, A1416, A1516, A1616, A1716, A1816, A1916, A2016

Community, City View

A2116, A2216, A2316, A2416, A2516, A2616, A2716, A2816, A2916, A3016, A3116, A3216, A3316, A3416

SUITE = 484.27 SQ.FT. BALCONY = 54.14 SQ.FT. TOTAL = 538.41 SQ.FT.



List of unit numbers with this unit plan:

VIEWS

Amenities

A316, A416, A516, A616, A716, A816, A916, A1016, A1116, A1216, A1316, A1416, A1516, A1616, A1716, A1816, A1916, A2016

Community, City View

A2116, A2216, A2316, A2416, A2516, A2616, A2716, A2816, A2916, A3016, A3116, A3216, A3316, A3416

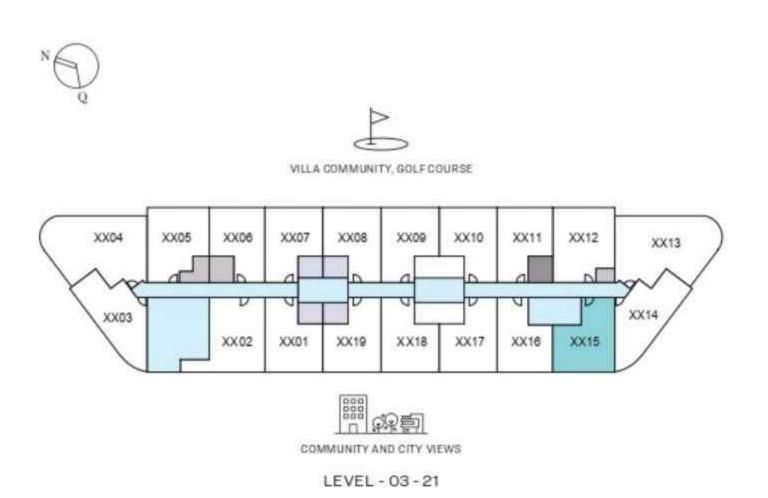


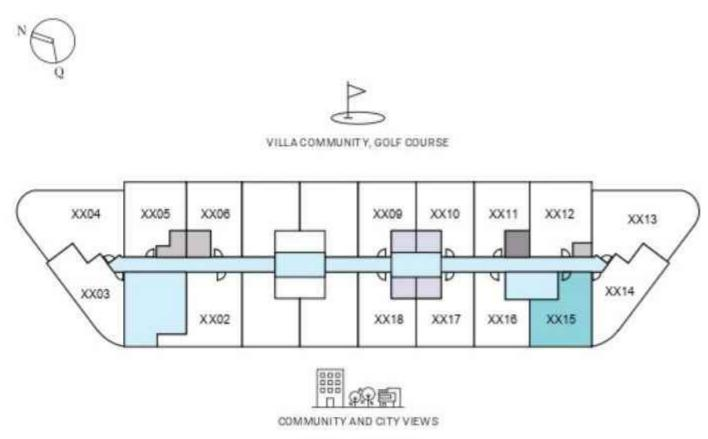
TYPE E (with balcony)

TOTAL SALEABLE AREA

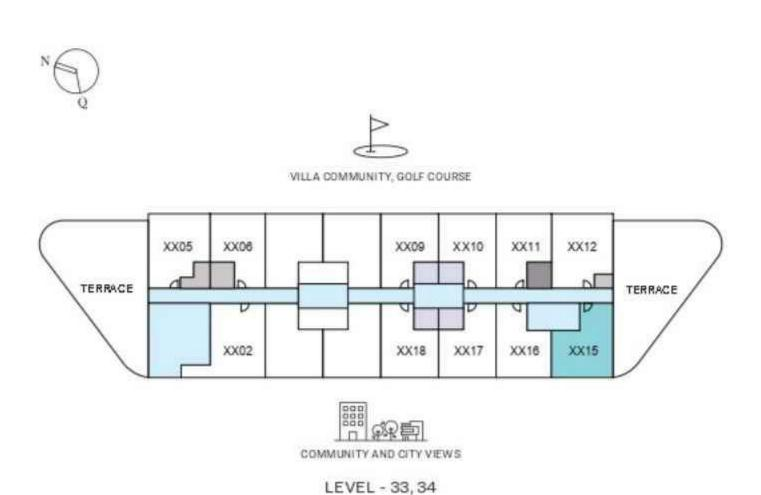
SUITE = 485.56 SQ.FT. BALCONY = 54.14 SQ.FT. TOTAL = 539.70 SQ.FT.

UNIT





LEVEL - 22 - 32



List of unit numbers with this unit plan:

VIEWS

Amenities

A315, A415, A515, A615, A715, A815, A915, A1015, A1115, A1215, A1315, A1415, A1515, A1615, A1715, A1815, A1915, A2015

Community, City View

A2115, A2215, A2315, A2415, A2515, A2615, A2715, A2815, A2915, A3015, A3115, A3215, A3315, A3415

Disclaimer: 1. All dimensions are in metric, measured to wall finishes. 2. All materials, dimensions & drawings are approximate. 3. Information is subject to change without notice, at developer's absolute discretion. 4. Actual area may vary from the stated area. 5. Drawing are not to scale. 6. All images used are for illustrative purpose only and do not represent the actual size, features, specifications, fittings and furnishings. 7. The developer reserves the right to make revisions/ alterations, at its absolute discretion, without any liability whatsoverer.

TYPE E (with balcony)

TOTAL SALEABLE AREA

SUITE = 485.56 SQ.FT. BALCONY = 54.14 SQ.FT. TOTAL = 539.70 SQ.FT.



List of unit numbers with this unit plan:

VIEWS

Amenities

A315, A415, A515, A615, A715, A815, A915, A1015, A1115, A1215, A1315, A1415, A1515, A1615, A1715, A1815, A1915, A2015

Community, City View

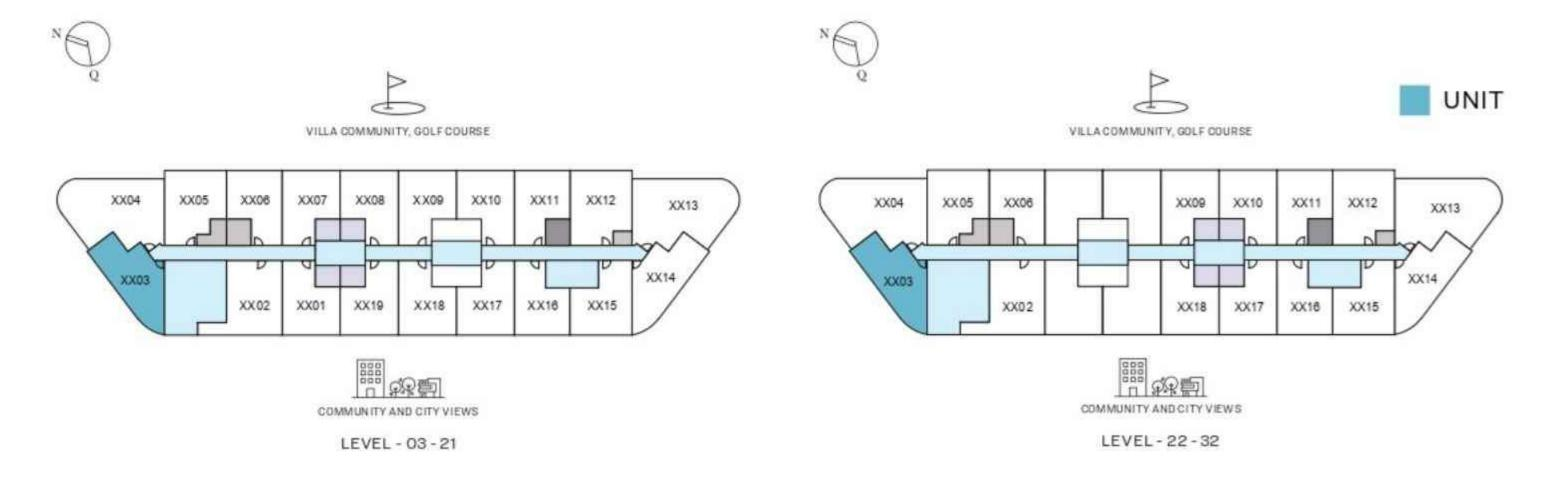
A2115, A2215, A2315, A2415, A2515, A2615, A2715, A2815, A2915, A3015, A3115, A3215, A3315, A3415



TYPE A (with study room + balcony)

TOTAL SALEABLE AREA

SUITE = 609.02 SQ.FT. BALCONY = 61.78 SQ.FT. TOTAL = 670.80 SQ.FT.







VIEWS

Street View A303, A403

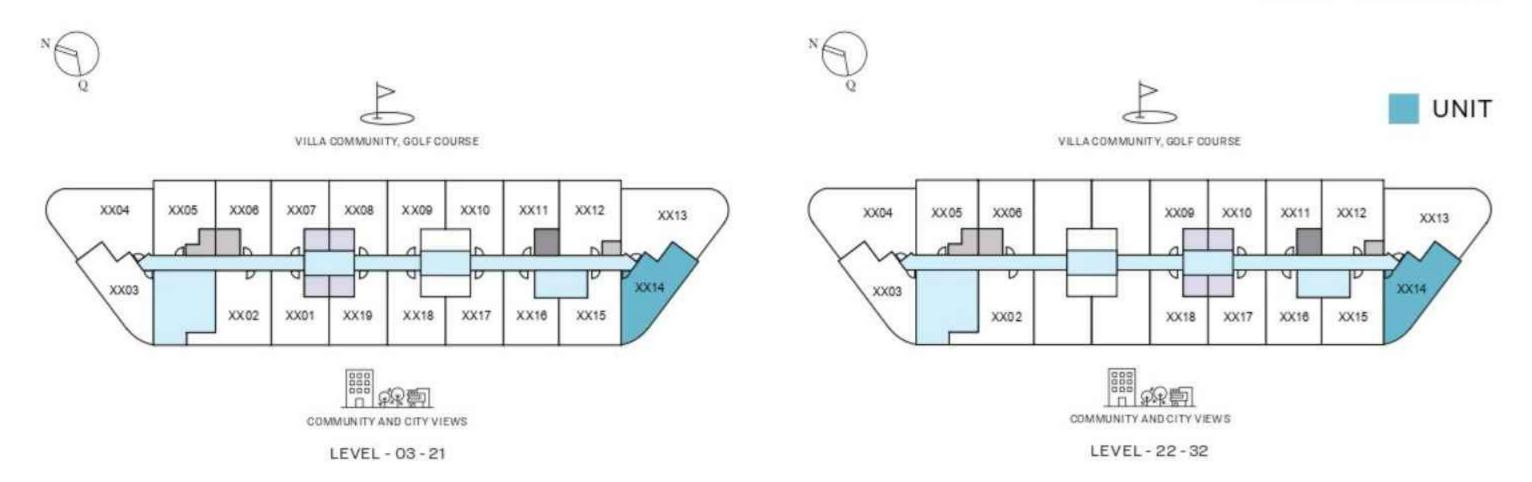
Community, City View

A503, A603, A703, A803, A903, A1003, A1103, A1203, A1303, A1403, A1503, A1603, A1703, A1803, A1903, A2003, A2103, A2203, A2303, A2403, A2503, A2603, A2703, A2803, A2903, A3003, A3103, A3203

TYPE B (with study room + balcony)

TOTAL SALEABLE AREA

SUITE = 605.25 SQ.FT. BALCONY = 61.78 SQ.FT. TOTAL = 667.03 SQ.FT.







VIEWS

Amenities

A314, A414, A514, A614, A714, A814, A914, A1014, A1114, A1214, A1314, A1414, A1514, A1614, A1714, A1814, A1914, A2014

Community, City View

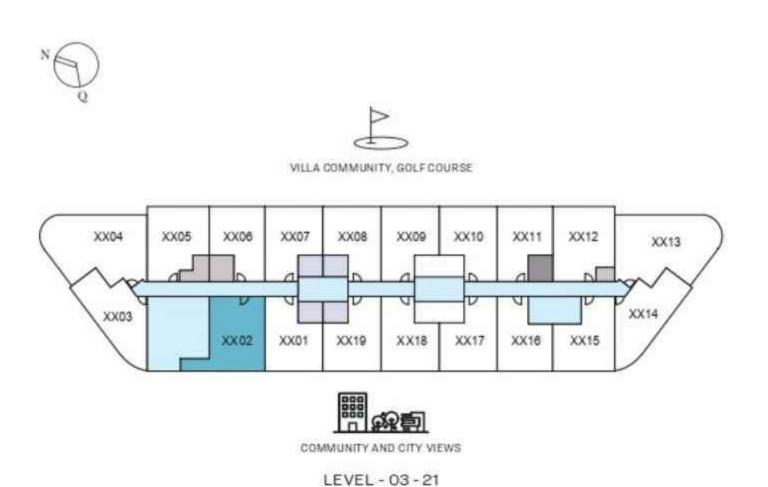
A2114, A2214, A2314, A2414, A2514, A2614, A2714, A2814, A2914, A3014, A3114, A3214

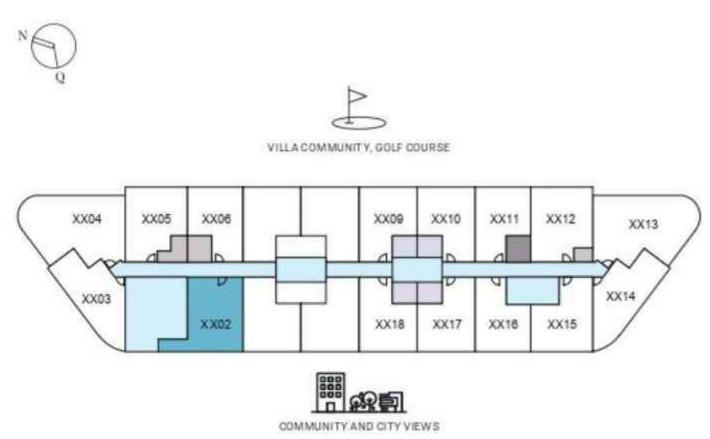
TYPE C (with store/study room, powder room + balcony)

TOTAL SALEABLE AREA

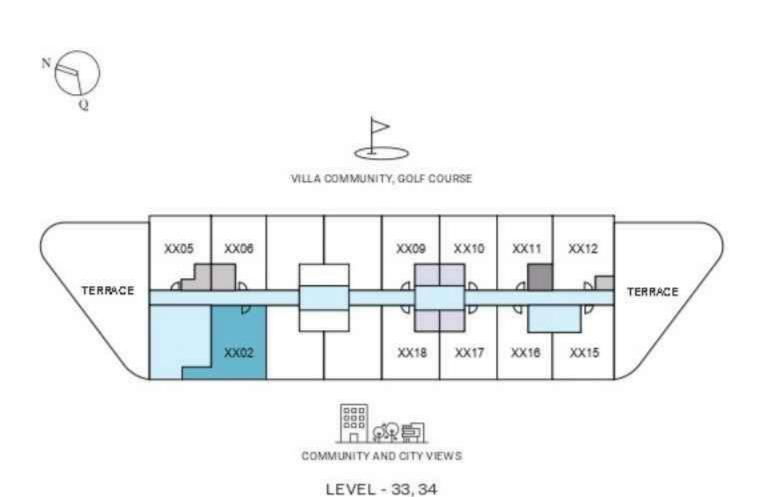
SUITE = 597.40 SQ.FT. BALCONY = 99.78 SQ.FT. TOTAL = 697.18 SQ.FT.

UNIT





LEVEL - 22 - 32



List of unit numbers with this unit plan:

VIEWS

Street View A302, A402

Community, City View

A502, A602, A702, A802, A902, A1002, A1102, A1202, A1302, A1402, A1502, A1602, A1702, A1802, A1902, A2202, A2302, A2402, A2502, A2602, A2702, A2802, A2902, A3002, A3102, A3202, A3302, A3402

TYPE C (with store/study room, powder room + balcony)

TOTAL SALEABLE AREA

SUITE = 597.40 SQ.FT. BALCONY = 99.78 SQ.FT. TOTAL = 697.18 SQ.FT.



List of unit numbers with this unit plan:

VIEWS

Street View A302, A402

Community, City View

A502, A602, A702, A802, A902, A1002, A1102, A1202, A1302, A1402, A1502, A1602, A1702, A1802, A1902, A2202, A2302, A2402, A2502, A2602, A2702, A2802, A2902, A3002, A3102, A3202, A3302, A3402

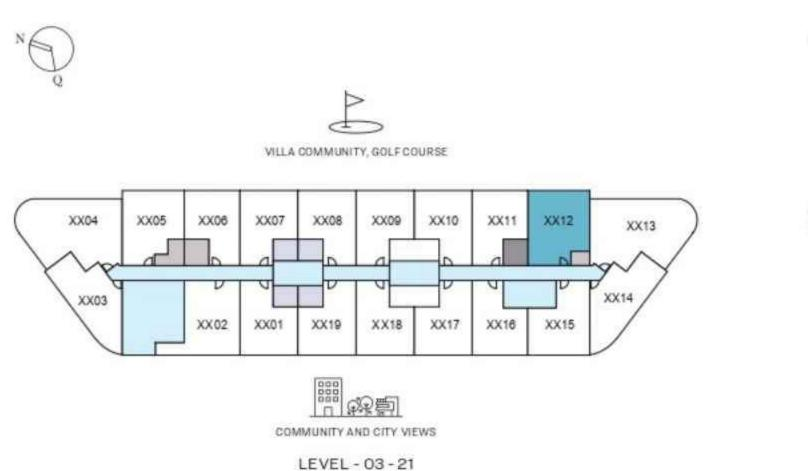


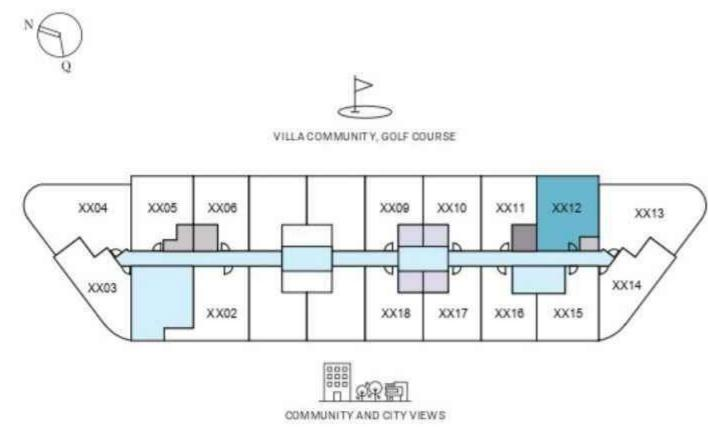
TYPE D (with store/study room, powder room + balcony)

TOTAL SALEABLE AREA

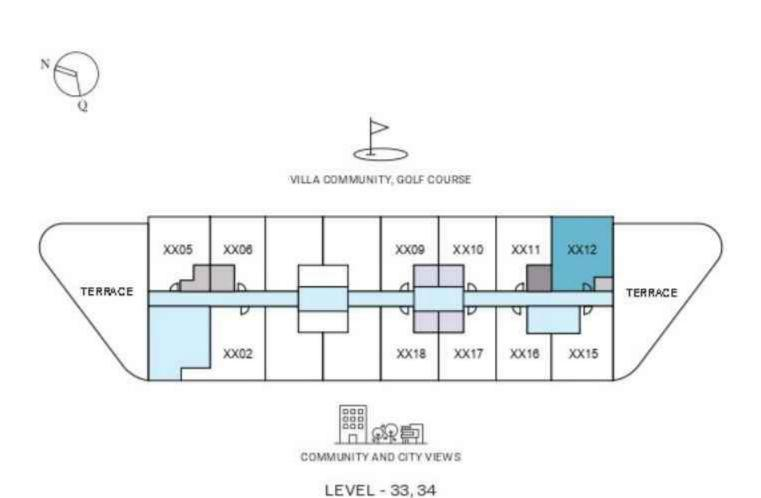
SUITE = 567.47 SQ.FT. BALCONY = 56.51 SQ.FT. TOTAL = 623.98 SQ.FT.







LEVEL - 22 - 32



List of unit numbers with this unit plan:

VIEWS

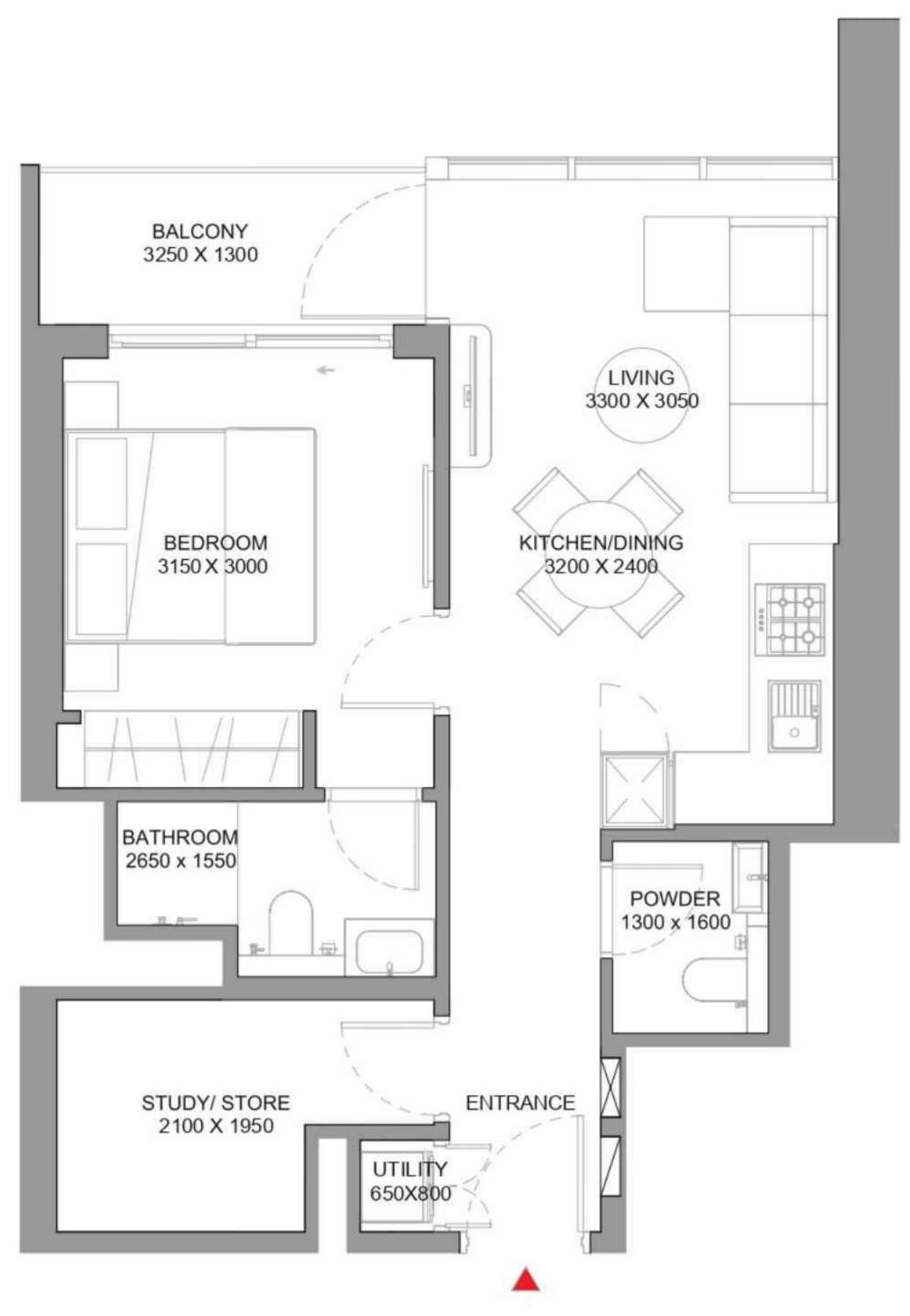
Street View A312, A412

Villa Community, Golf Course

A512, A612, A712, A812, A912, A1012, A1112, A1212, A1312, A1412, A1512, A1612, A1712, A1812, A1912, A2012, A2112, A2212, A2312, A2412, A2512, A2612, A2712, A2812, A2912, A3012, A3112, A3212, A3312, A3412

TYPE D (with store/study room, powder room + balcony)

SUITE = 567.47 SQ.FT. BALCONY = 56.51 SQ.FT. TOTAL = 623.98 SQ.FT.



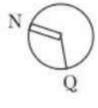
List of unit numbers with this unit plan:

VIEWS

Street View A312, A412

Villa Community, Golf Course

A512, A612, A712, A812, A912, A1012, A1112, A1212, A1312, A1412, A1512, A1612, A1712, A1812, A1912, A2012, A2112, A2212, A2312, A2412, A2512, A2612, A2712, A2812, A2912, A3012, A3112, A3212, A3312, A3412



TYPE A (with external shared powder + balcony)

TOTAL SALEABLE AREA

SUITE = 906.32 SQ.FT. BALCONY = 78.15 SQ.FT. TOTAL = 984.47 SQ.FT.



Street View A304, A404

180 degree views (City View, Miracle Garden, Villa Community, Golf Course)

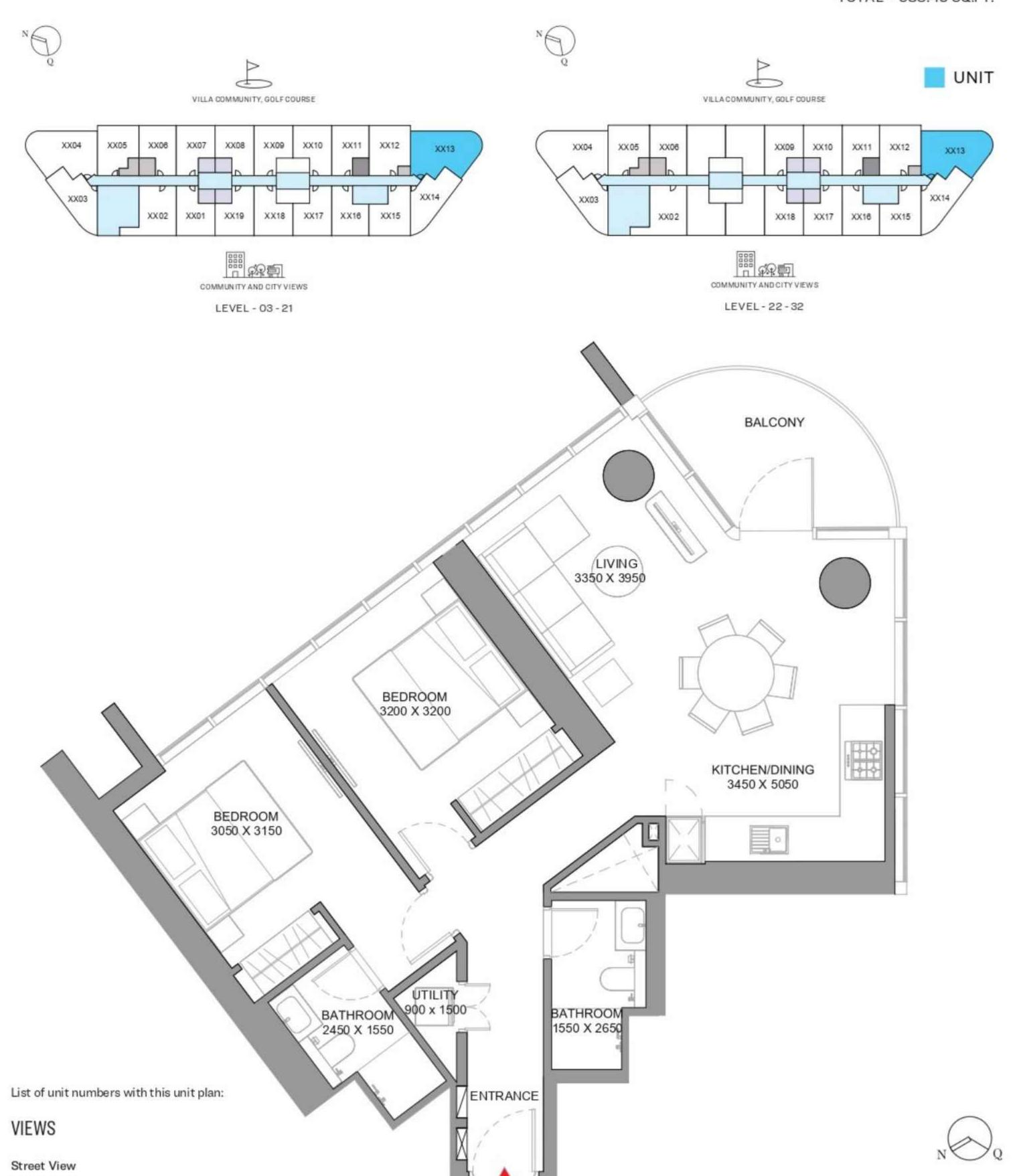
A504, A604, A704, A804, A904, A1004, A1104, A1204, A1304, A1404, A1504, A1604, A1704, A1804, A1904, A2004, A2104, A2204, A2304, A2404, A2504, A2604, A2704, A2804, A2904, A3004, A3104, A3204

Disclaimer: 1. All dimensions are in metric, measured to wall finishes. 2. All materials, dimensions & drawings are approximate. 3. Information is subject to change without notice, at developer's absolute discretion. 4. Actual area may vary from the stated area. 5. Drawing are not to scale. 6. All images used are for illustrative purpose only and do not represent the actual size, features, specifications, fittings and furnishings. 7. The developer reserves the right to make revisions/ alterations, at its absolute discretion, without any liability whatsoverer.

TYPE B (with external shared powder + balcony)

TOTAL SALEABLE AREA

SUITE = 910.41 SQ.FT. BALCONY = 78.04 SQ.FT. TOTAL = 988.45 SQ.FT.



180 degree views (Amenities, Community, Villa Community, Golf Course)

A513, A613, A713, A813, A913, A1013, A1113, A1213, A1313, A1413, A1513, A1613, A1713, A1813, A1913, A2013

180 degree views (Community, Villa Community, Golf Course)

A313, A413

A2113, A2213, A2313, A2413, A2513, A2613, A2713, A2813, A2913, A3013, A3113, A3213

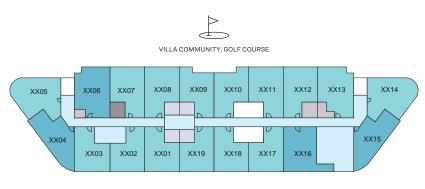


TOWER E FLOOR AND UNIT PLANS

FLOOR PLAN LAYOUT

TOWER E - SOBHA ORBIS





COMMUNITY AND CITY VIEWS

LEVEL - 05 - 26

1 BED UNIT CIRCULATION LIFTS

SERVICES

1.5 BED UNIT

GARBAGE ROOM

TYPE A (with balcony)

XX03 XX02

TOTAL SALEABLE AREA

SUITE = 490.51 SQ.FT. BALCONY = 55.11 SQ.FT. TOTAL = 545.62 SQ.FT.





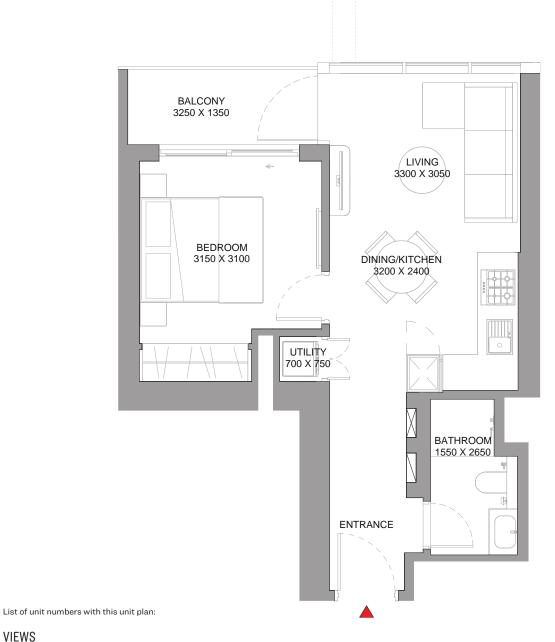
XX01

XX18

XX17

XX19

LEVEL - 05 - 26



XX15

VIEWS

Street View

E501, E518, E601, E618, E701, E718, E801, E818

E901, E918, E1001, E1018, E1101, E1118, E1201, E1218, E1301, E1318, E1401, E1418, E1501, E1518, E1601, E1618, E1701, E1718, E1801, E1818, E1901, E1918, E1 ${\tt E2001, E2018, E2101, E2118, E2201, E2218, E2301, E2318, E2401, E2418, E2501, E2518, E2601, E2618, E261$

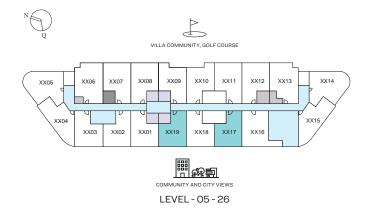
TOTAL SALEABLE AREA

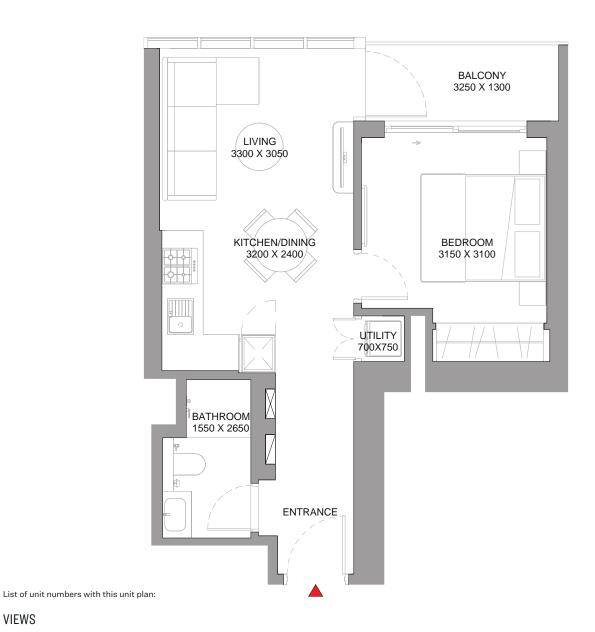
UNIT

SUITE RANGE = 490.51 SQ.FT. - 491.05 SQ.FT. BALCONY = 55.11 SQ.FT.

TOTAL RANGE = 545.62 SQ.FT. - 546.16 SQ.FT.

TYPE B (with balcony)





VIEWS

Street View

E517, E519, E617, E619, E717, E719, E817, E819

Community, City View

E917, E919, E1017, E1019, E1117, E1119, E1217, E1219, E1317, E1319, E1417, E1419, E1517, E1519, E1617, E1619, E1717, E1719, E1817, E1819, E1917, E1919, E2017, E2019, E1917, E1919, E1917, E1917, E1919, E1917, E1 ${\tt E2117, E2119, E2217, E2219, E2317, E2319, E2417, E2419, E2517, E2519, E2617, E2619}$

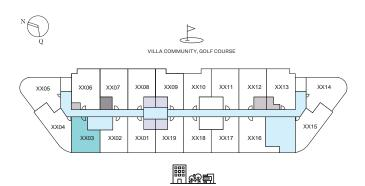


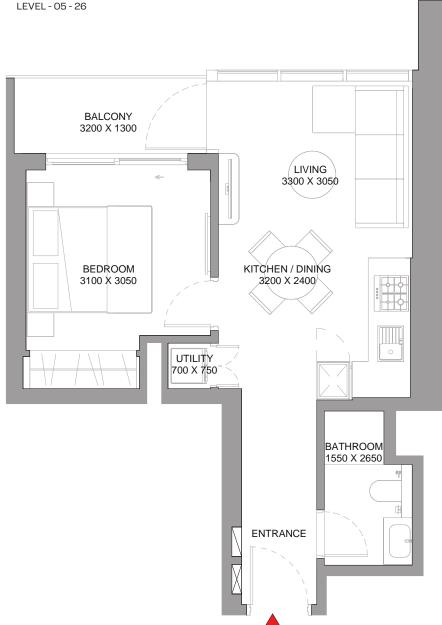
TYPE D (with balcony)

TOTAL SALEABLE AREA

SUITE = 482.44 SQ.FT. BALCONY = 55.11 SQ.FT. TOTAL = 537.55 SQ.FT.







List of unit numbers with this unit plan:

VIEWS

Steet View

E503, E603, E703, E803

Community, City View

E903, E1003, E1003, E1203, E1303, E1403, E1503, E1603, E1703, E1803, E1903, E2003, E2103, E2203, E2303, E2403, E2503, E2603

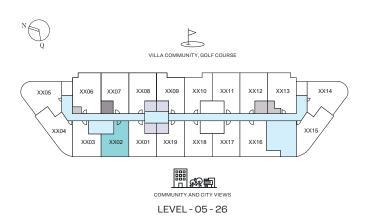


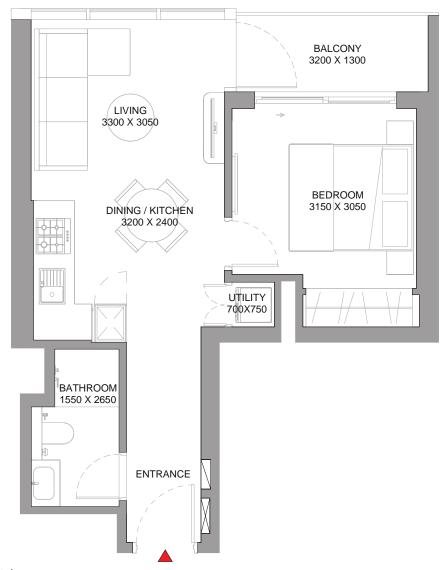
TYPE E (with balcony)

TOTAL SALEABLE AREA

SUITE = 481.04 SQ.FT. BALCONY = 55.11 SQ.FT. TOTAL = 536.15 SQ.FT.







List of unit numbers with this unit plan:

VIEWS

Steet View

E502, E602, E702, E802

Community, City View

E902, E1002, E1102, E1202, E1302, E1402, E1502, E1602, E1702, E1802, E1902, E2002, E2102, E2202, E2302, E2402, E2502, E2602, E

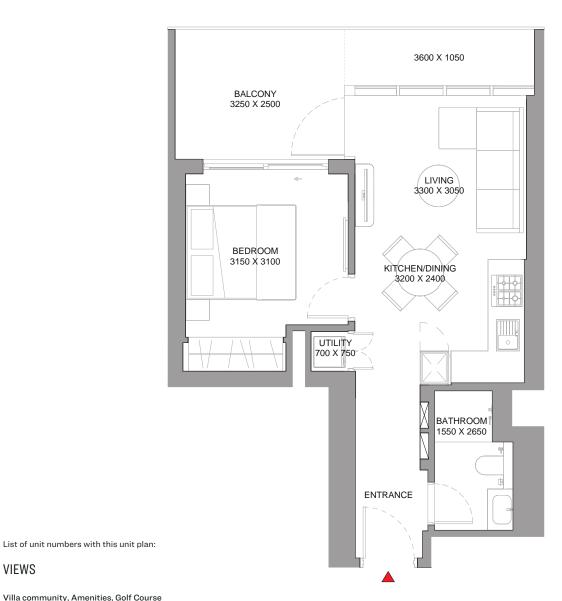


TOTAL SALEABLE AREA

SUITE = 490.51 SQ.FT. BALCONY = 148.33 SQ.FT. TOTAL = 638.84 SQ.FT.

TYPE F (with balcony)





Villa community, Amenities, Golf Course

E507, E607, E707, E807, E907, E1007, E1107, E1207, E1307, E1407, E1507, E1607, E1707, E1807, E1907, E2007

Villa community, Amenities

E511, E611, E711, E811, E911, E1011, E1111, E1211, E1311, E1411, E1511, E1611, E1711, E1811, E1911, E2011, E1811, E18111, E18111, E18111, E1811, E18111, E1811, E1811, E1811, E1811, E

Villa community, Golf Course

E2107, E2207, E2307, E2407, E2507, E2607

Villa community

VIEWS

E2111, E2211, E2311, E2411, E2511, E2611

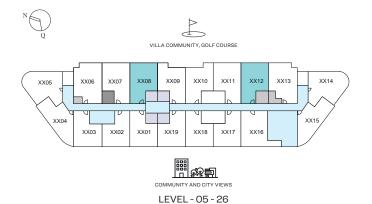


TOTAL SALEABLE AREA

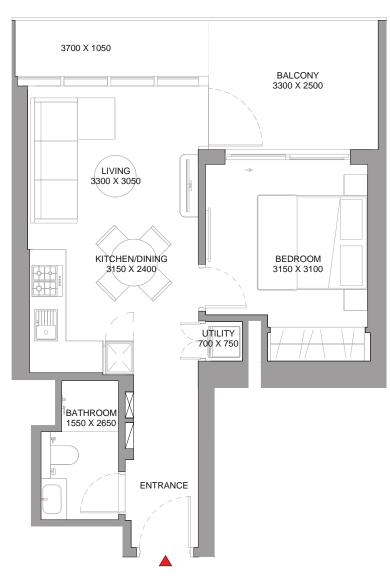
SUITE RANGE = 486.85 SQ.FT. - 490.51 SQ.FT. BALCONY = 148.33 SQ.FT.

TOTAL RANGE = 635.18 SQ.FT. - 638.84 SQ.FT.

TYPE G (with balcony)







List of unit numbers with this unit plan:

VIEWS

Villa community, Amenities, Golf Course

E508, E608, E708, E808, E908, E1008, E1108, E1208, E1308, E1408, E1508, E1608, E1708, E1808, E1908, E2008

Villa community, Amenities

E512, E612, E712, E812, E912, E1012, E1112, E1212, E1312, E1412, E1512, E1612, E1712, E1812, E1912, E2012

Villa community, Golf Course

E2108, E2208, E2308, E2408, E2508, E2608

Villa community

E2112, E2212, E2312, E2412, E2512, E2612

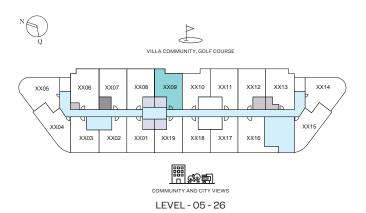


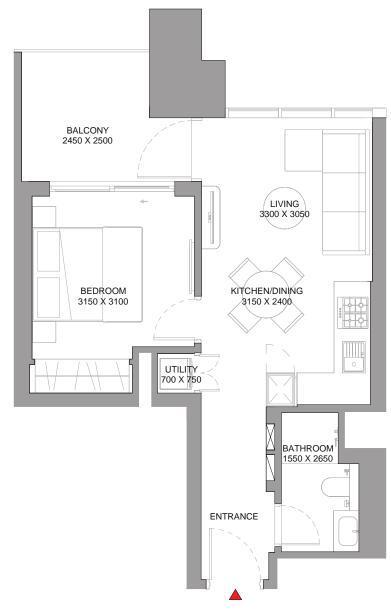
TYPE H (with balcony)

TOTAL SALEABLE AREA

SUITE = 490.40 SQ.FT. BALCONY = 89.99 SQ.FT. TOTAL = 580.39 SQ.FT.







List of unit numbers with this unit plan:

VIEWS

Villa community, Amenities, Golf Course

E509, E609, E709, E809, E909, E1009, E1109, E1209, E1309, E1409, E1509, E1609, E1709, E1809, E1909, E2009

Villa community, Golf Course

E2109, E2209, E2309, E2409, E2509, E2609

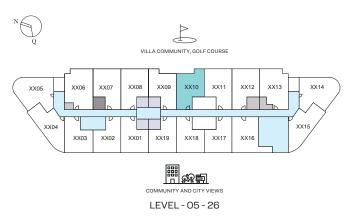


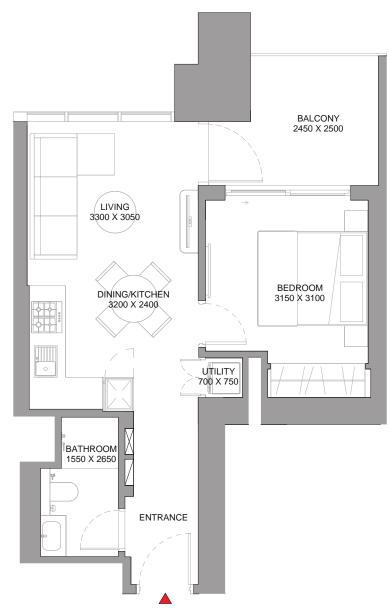
TYPE I (with balcony)

TOTAL SALEABLE AREA

SUITE = 490.30 SQ.FT. BALCONY = 89.99 SQ.FT. TOTAL = 580.29 SQ.FT.







List of unit numbers with this unit plan:

VIEWS

Villa community, Amenities

E510, E610, E710, E810, E910, E1010, E1110, E1210, E1310, E1410, E1510, E1610, E1710, E1810, E1910, E2010, E1010, E1010

Villa community

E2110, E2210, E2310, E2410, E2510, E2610



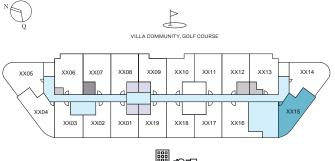
TYPE A (with study room + balcony)

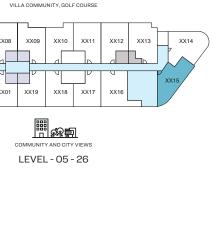
TOTAL SALEABLE AREA

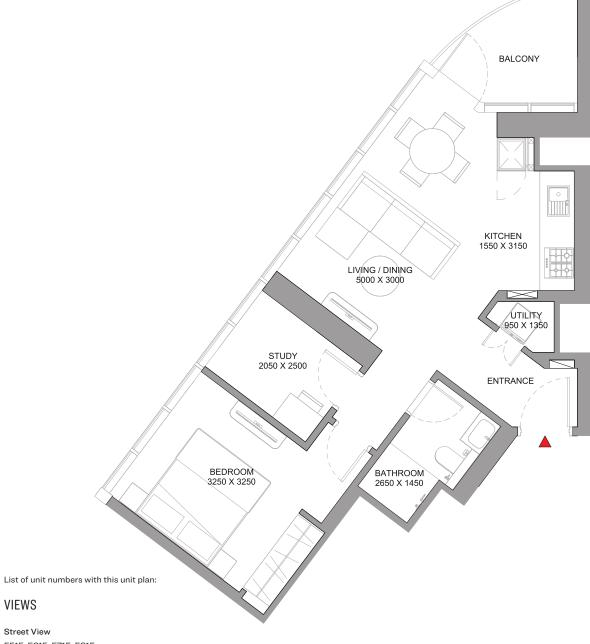
SUITE = 606.22 SQ.FT. TOTAL = 670.16 SQ.FT.

BALCONY = 63.94 SQ.FT.

UNIT







E515, E615, E715, E815

Community, City View

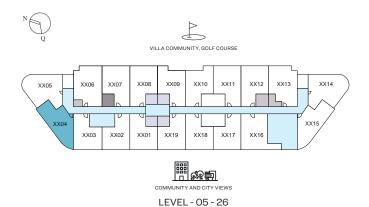
E915, E1015, E1115, E1215, E1315, E1415, E1515, E1615, E1715, E1815, E1915, E2015, E2015, E2215, E2215, E2415, E2515, E2615, E

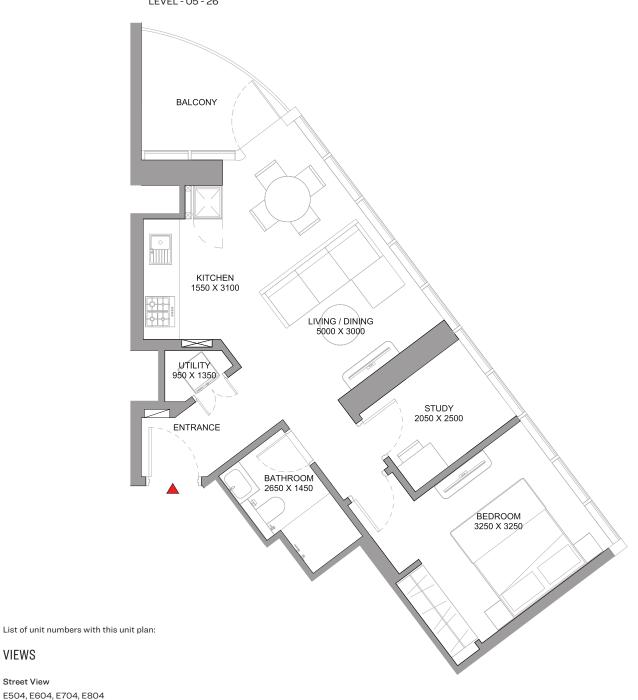
TYPE B (with study room + balcony)

TOTAL SALEABLE AREA

SUITE = 602.67 SQ.FT. BALCONY = 64.05 SQ.FT. TOTAL = 666.72 SQ.FT.







VIEWS

Street View

E504, E604, E704, E804

Community, City View


E904, E1004, E1104, E1204, E1304, E1404, E1504, E1604, E1704, E1804, E1904, E2004, E2104, E2204, E2304, E2404, E2504, E2604, E

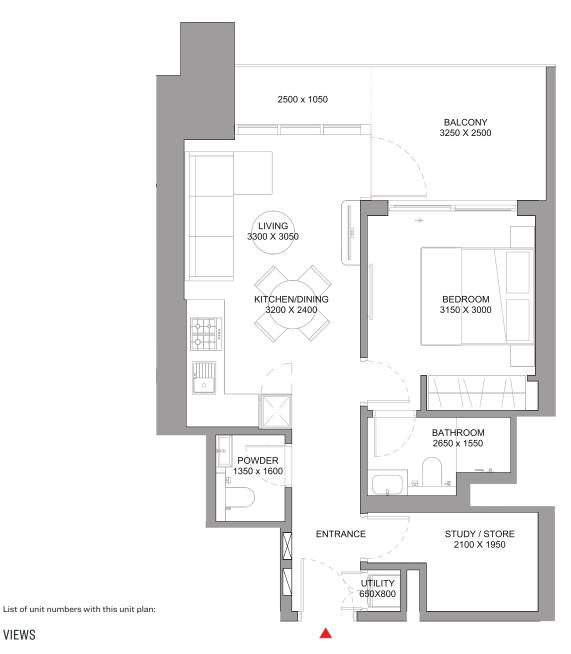
TOTAL SALEABLE AREA

SUITE = 562.52 SQ.FT. BALCONY = 133.47 SQ.FT. TOTAL = 695.99 SQ.FT.

UNIT

TYPE I (with store/study room and powder room + balcony)





VIEWS

Villa community, Amenities, Golf Course

E506, E606, E706, E806, E906, E1006, E1106, E1206, E1306, E1406, E1506, E1606, E1706, E1806, E1906, E2006

Villa community, Golf Course

E2106, E2206, E2306, E2406, E2506, E2606

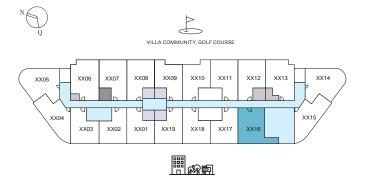


TOTAL SALEABLE AREA

SUITE = 600.52 SQ.FT. BALCONY = 101.40 SQ.FT.

TOTAL = 701.92 SQ.FT.

UNIT



TYPE J (with store/study room and powder room + balcony)

LEVEL - 05 - 26

BALCONY 6450 X 1300 LIVING 3300 X 3600 BEDROOM 3150 X 3000 KITCHEN/DINING 3200 X 2400 **BATHROOM** 2650 X 1550 UTILITY 800 X 850 STUDY / STORE **ENTRANCE POWDER** 3100 X 1950 1350 X 1600

List of unit numbers with this unit plan:

VIEWS

Steet View

E516, E616, E716, E816

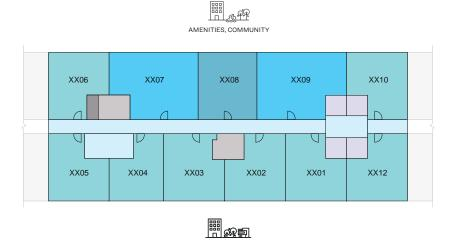
Community, City View

E916, E1016, E1116, E1216, E1316, E1416, E1516, E1616, E1716, E1816, E1916, E2016, E2116, E2216, E2316, E2416, E2516, E2616

TOWER FFLOOR AND UNIT PLANS







LEVEL 04 - 23

CITY VIEWS

1 BED UNIT 2 BED UNIT CIRCULATION LIFTS

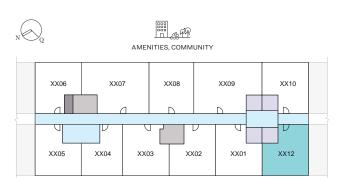
1.5 BED UNIT SERVICES GARBAGE ROOM

TYPE L (with balcony)

TOTAL SALEABLE AREA

SUITE = 577.81 SQ.FT. BALCONY = 52.85 SQ.FT. TOTAL = 630.66 SQ.FT.

UNIT



CITY VIEWS

LEVEL 04 - 23





List of unit numbers with this unit plan:

VIEWS

City View

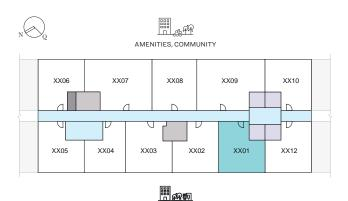
F412, F512, F612, F712, F812, F912, F1012, F1112, F1212, F1312, F1412, F1512, F1612, F1712, F1812, F1912, F2012, F2112, F2212, F2312

TYPE M (with balcony)

TOTAL SALEABLE AREA

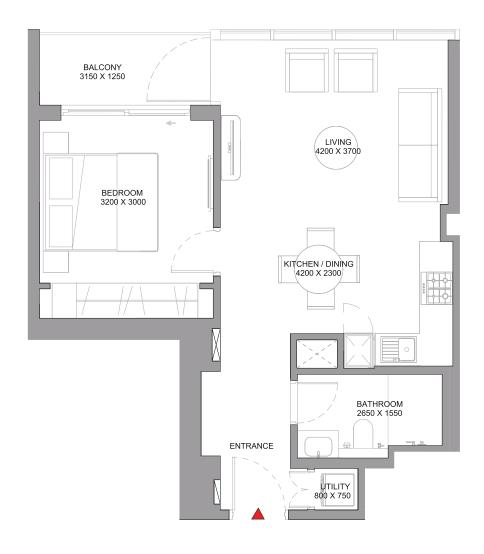
SUITE = 575.01 SQ.FT. BALCONY = 52.85 SQ.FT. TOTAL = 627.86 SQ.FT.





CITY VIEWS

LEVEL 04 - 23





List of unit numbers with this unit plan:

VIEWS

City View

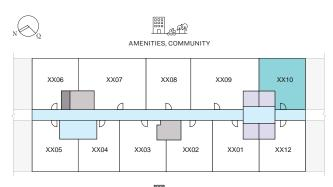
F401, F501, F601, F701, F801, F901, F1001, F1101, F1201, F1301, F1401, F1501, F1601, F1701, F1801, F1901, F2201, F2301

TYPE M (with balcony) VARIANT 1

TOTAL SALEABLE AREA

SUITE = 573.50 SQ.FT. BALCONY = 54.03 SQ.FT. TOTAL = 627.53 SQ.FT.





開**級**CITY VIEWS

LEVEL 04 - 23



List of unit numbers with this unit plan:



VIEWS

Amenities

F410, F510, F610, F710, F810, F910, F1010, F1110, F1210, F1310, F1410, F1510, F1610, F1710, F1810, F1910, F2010, F1910, F1910,

Community

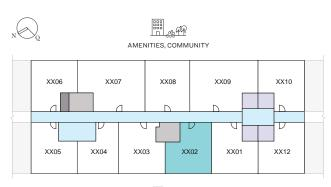
F2110, F2210, F2310

TYPE N (with store room + balcony)

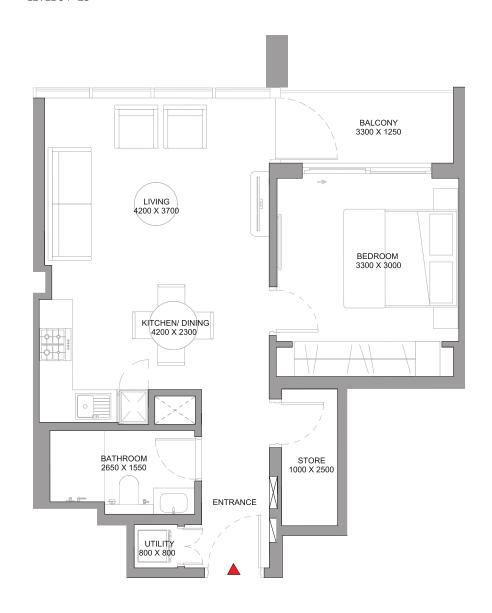
TOTAL SALEABLE AREA

SUITE = 587.49 SQ.FT. BALCONY = 54.79 SQ.FT. TOTAL = 642.28 SQ.FT.

UNIT



LEVEL 04 - 23





List of unit numbers with this unit plan:

VIEWS

City View

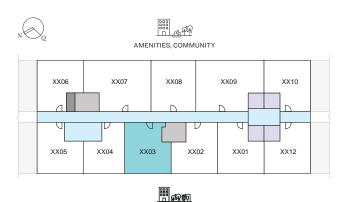
 $\mathsf{F402}, \mathsf{F502}, \mathsf{F602}, \mathsf{F702}, \mathsf{F802}, \mathsf{F902}, \mathsf{F1102}, \mathsf{F1202}, \mathsf{F1302}, \mathsf{F1402}, \mathsf{F1502}, \mathsf{F1602}, \mathsf{F1702}, \mathsf{F1802}, \mathsf{F1902}, \mathsf{F2202}, \mathsf{F2302}, \mathsf{F2302},$

TYPE O (with balcony)

TOTAL SALEABLE AREA

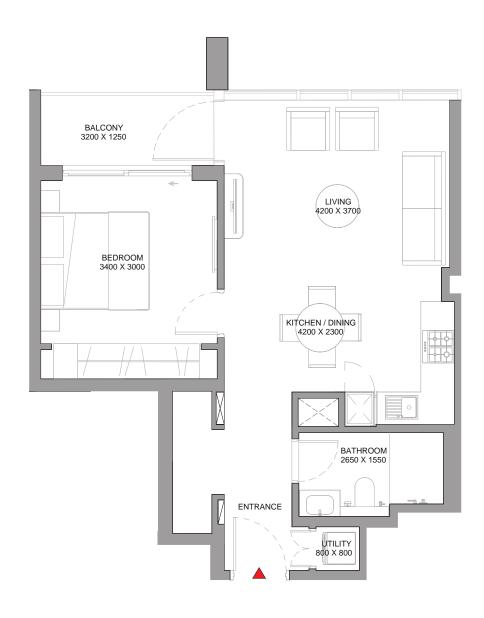
SUITE = 581.36 SQ.FT. BALCONY = 53.50 SQ.FT. TOTAL = 634.86 SQ.FT.





CITY VIEWS

LEVEL 04 - 23





List of unit numbers with this unit plan:

VIEWS

City View

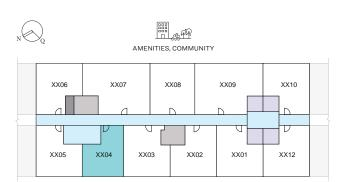
F403, F503, F603, F703, F803, F903, F1003, F1103, F1203, F1303, F1403, F1503, F1603, F1703, F1803, F1903, F2003, F2103, F2203, F2303

TYPE P (with balcony)

TOTAL SALEABLE AREA

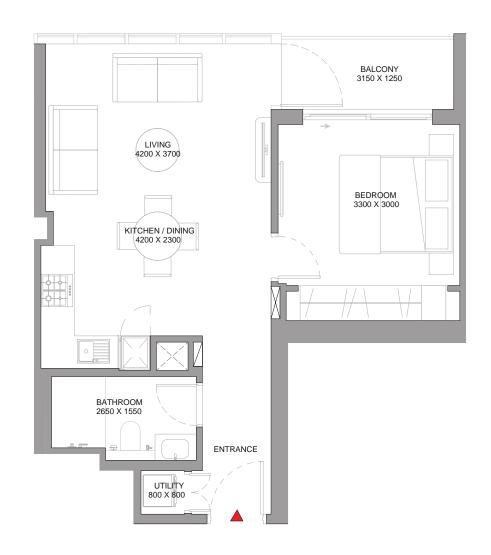
SUITE = 556.82 SQ.FT. BALCONY = 53.39 SQ.FT. TOTAL = 610.21 SQ.FT.

UNIT



開象割

LEVEL 04 - 23





List of unit numbers with this unit plan:

VIEWS

City View

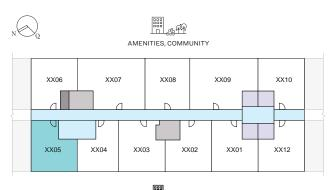
F404, F504, F604, F704, F804, F904, F1004, F1104, F1204, F1304, F1404, F1504, F1604, F1704, F1804, F1904, F2004, F2104, F2204, F2304

TYPE Q (with balcony)

TOTAL SALEABLE AREA

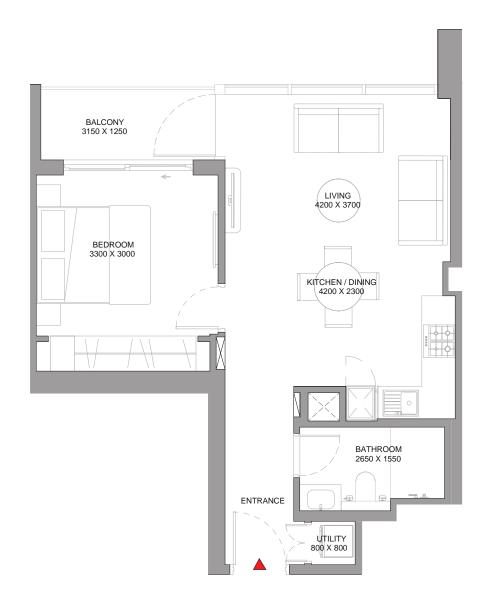
SUITE = 560.58 SQ.FT. BALCONY = 53.71 SQ.FT. TOTAL = 614.29 SQ.FT.





開象割

LEVEL 04 - 23





List of unit numbers with this unit plan:

VIEWS

City View

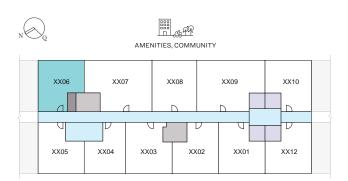
F405, F505, F605, F705, F805, F905, F1005, F1105, F1205, F1305, F1405, F1505, F1605, F1705, F1805, F1905, F2005, F2105, F2205, F2205, F2305, F2305,

TYPE R (with balcony)

TOTAL SALEABLE AREA

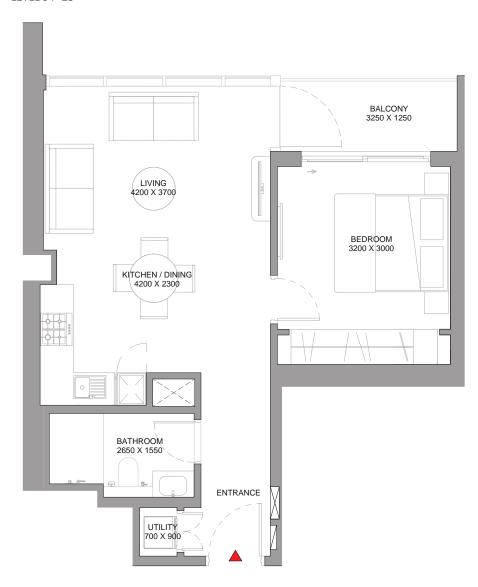
SUITE = 568.87 SQ.FT. BALCONY = 53.39 SQ.FT. TOTAL = 622.26 SQ.FT.

UNIT



開象割

LEVEL 04 - 23



List of unit numbers with this unit plan:



VIEWS

Amenities

F406, F506, F606, F706, F806, F906, F1006, F1106, F1206, F1306, F1406, F1506, F1606, F1706, F1806, F1906, F2006

Communit

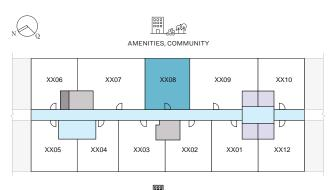
F2106, F2206, F2306

TYPE Q (with study room and powder room + balcony)

TOTAL SALEABLE AREA

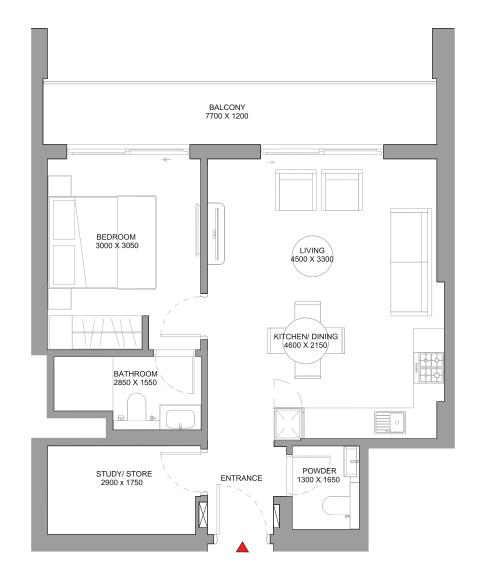
SUITE = 617.63 SQ.FT. BALCONY = 112.91 SQ.FT. TOTAL = 730.54 SQ.FT.

UNIT



開**級**CITY VIEWS

LEVEL 04 - 23



List of unit numbers with this unit plan:



VIEWS

Amenities

F408, F508, F608, F708, F808, F908, F1008, F1108, F1208, F1308, F1408, F1508, F1608, F1708, F1808, F1908, F2008

Communit

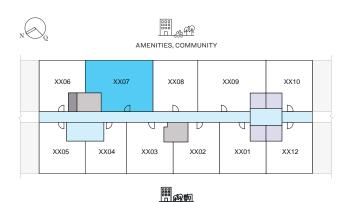
F2108, F2208, F2308

TYPE C (with shared powder + balcony)

TOTAL SALEABLE AREA

SUITE = 891.79 SQ.FT. BALCONY = 115.28 SQ.FT. TOTAL = 1,007.07 SQ.FT.





CITY VIEWS

LEVEL 04 - 23



List of unit numbers with this unit plan:



VIEWS

Amenities

F407, F507, F607, F707, F807, F907, F1007, F1107, F1207, F1307, F1407, F1507, F1607, F1707, F1807, F1907, F2007

Communit

F2107, F2207, F2307

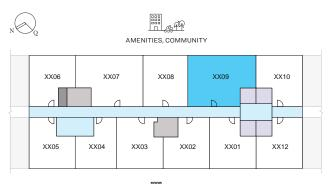
Disclaimer: 1. All dimensions are in metric, measured to wall finishes. 2. All materials, dimensions & drawings are approximate. 3. Information is subject to change without notice, at developer's absolute discretion. 4. Actual area may vary from the stated area. 5. Drawing are not to scale. 6. All images used are for illustrative purpose only and do not represent the actual size, features, specifications, fittings and furnishings. 7. The developer reserves the right to make revisions/ alterations, at its absolute discretion, without any liability whatsoverer.

TYPE D (with shared powder + balcony)

TOTAL SALEABLE AREA

SUITE = 892.65 SQ.FT. BALCONY = 115.93 SQ.FT. TOTAL = 1,008.58 SQ.FT.





III 級割

LEVEL 04 - 23



List of unit numbers with this unit plan:



VIEWS

Amenities

F409, F509, F609, F709, F809, F909, F1009, F1109, F1209, F1309, F1409, F1509, F1609, F1709, F1809, F1909, F2009

Community

F2109, F2209, F2309

Disclaimer: 1. All dimensions are in metric, measured to wall finishes. 2. All materials, dimensions & drawings are approximate. 3. Information is subject to change without notice, at developer's absolute discretion. 4. Actual area may vary from the stated area. 5. Drawing are not to scale. 6. All images used are for illustrative purpose only and do not represent the actual size, features, specifications, fittings and furnishings. 7. The developer reserves the right to make revisions/ alterations, at its absolute discretion, without any liability whatsoverer.



Call / Whatsapp +971 50 7052046